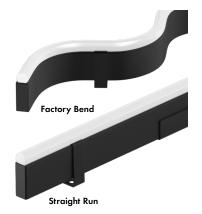
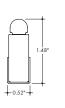
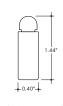
## Static White and Monochrome Colors





- Easy to install, for interior and exterior accent lighting
- Neon look providing a crisp, clear line of light visible for miles
- Creative freedom to make stunning designs, rigid construction maintains factory formed shame
- · Mounting clips are included in the appropriate quantities
- Operating temperature: -40° F to 140° F (-40° C to 60° C)
- 24VDC Class 2
- IK10 and 3G rated
- IP67 rated. IP68 rating available upon specific request
- 5 year warranty indoor, 3 year warranty outdoor







Straight Run

Field/Factory Bend

In Mounting Clip













### **Technical Information**

	Plexineon			Plexineon Mon	ochrome Colors		
MODEL	Static White (30K)	Red	Blue	Green	Magenta	Teal	Yellow
OUTPUT OPTIONS				SO			
Lumens Output (3000K)	123 lm/ft	14 lm/ft	11 lm/ft	50 lm/ft	24 lm/ft	60 lm/ft	62 lm/ft
Average Power Consumption (for a 4' section)	3.2 W/ft	1.2 W/ft	1.4 W/ft	1.5 W/ft	2.6 W/ft	2.9 W/ft	2.7 W/ft
Wavelength	N/A	622 nm	468 nm	525 nm	567 nm	486 nm	563 nm
Efficacy	39 lm/W	12.1 lm/W	8.1 lm/W	33.8 lm/W	9.2 lm/W	20.9 lm/W	23.2 lm/W
Cut Increment				1.97"	,		,
Max Run Length (in series)	30 ft	32ft	32ft	32ft	32ft	32ft	32ft

CCT	Multiplier		TM-30	
ССТ	(reference - 3000K)	CRI	Rf	$R_g$
2700K	0.94	90	88	97
3000k	1.00	90	87	97
3500k	1.02	90	87	97
4000k	1.02	90	84	92

## **Ordering Code**

MODEL	RUN LENGTH <sup>1</sup>	BEND	CCT	OUTPUT	LENS	MOUNTING <sup>4</sup>	FINISH	POWERFEED POSITION/TYPE	QUOTE NUMBER <sup>6</sup>
	-	-	-	]-	-	-	-	-	-
PX - Plexineon	Run length in inches, 6" min, no max run length	SR - Straight Run FB - Field Bendoble <sup>2</sup> EB - Factory Bend, Side/Easy Bend <sup>3</sup> HB - Factory Bend, Top/Hard Bend <sup>3</sup>	27K-2700K 30K-3000K 35K-3500K 40K-4000K B-Blue G-Green T-Teal Y-Yellow R-Red M-Magenta	SO-Standard	F-Frosted	SM-Surface Mount, Standard Clips SML-Surface Mount, L-Tab Clips SMS-Surface Mount, S-Tab Clips SMV-Surface Mount, Vertical Clips SMD-Surface Mount Decorative Clips <sup>5</sup>	GG-Gloss Grey BK-Matte Black GY-Matte Grey WH-Matte White	B-4-Male Quick Connect One End, Female Quick Connect Other End	(Leave Blank) - For SR or FB -Quote Number entered by Inside Sales used for Factory Bends and Custom Drawings

- Static White and Monochrome colors are available in 2" increments, +/- 1/2" tolerance. Run Lengths over 96" (8ft)
- will be made of equal sections no longer than 96".

  Field Bendable ships as straight sections which can be bent down to 72" radius min. Field Bendable sections do not
- include rigid cchannel and may not maintain straightness without appropriately placed mounting clips.

  Factory Bends require an Image or Drawing input at time of Quote to calculate total linear/arc length.

  Factory Bends require a Custom Drawing submittal at time of Order. Allow 2 weeks (typical) for Custom Drawing generation/confirmation process.
- Standard mounting clip included approximately every 30" of linear/arc length.
- Decorative Clips match the fixture finish, included approximately every 18" of linear/arc length. Quote Number correlates the Quote to the Custom Drawing. If a single Quote includes differer
- erent designs having the same length, add -1, -2, -3, etc. to the end of the Quote Number for each unique configuration.

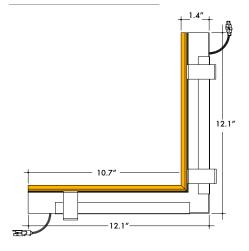
Static White and Monochrome Colors



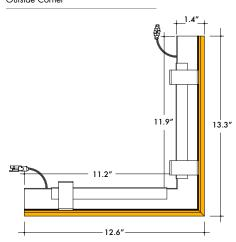
## **Corner Dimensions**

#### IC-SR

Inside Corner



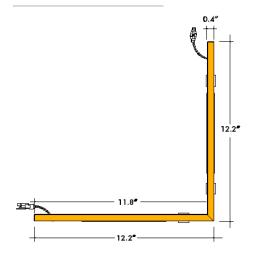
#### OC-SR Outside Corner



Note: Outside Corner legs are asymmetric, male connector is on the longer end, female connector is on the shorter end.

#### HC-SR

Horizontal Corner



## **Ordering Code**

MODEL	CORNER <sup>1</sup>	ССТ	OUTPUT	LENS	MOUNTING <sup>1</sup>	FINISH	POWERFEED POSITION/TYPE
PX-Plexineon	IC-SR-Inside Corner OC-SR-Outside Corner HC-SR-Horizontal Corner	27K - 2700K 30K - 3000K 35K - 3500K 40K - 4000K B. Blue G. Green T. Teal Y. Yellow R. Red M. Magenta	SO-Standard	F-Frosted	SM-Surface Mount, Standard Clips SML-Surface Mount, L-Tab Clips SMS-Surface Mount, S-Tab Clips SMV-Surface Mount, Vertical Clips SMD-Surface Mount Decorative Clips²	GG-Gloss Grey BK-Matte Black GY-Matte Grey WH-Matte White	B-4-Male Quick Connect One End, Female Quick Connect Other End

- Corners include 3 mounting clips. Decorative Clips match the fixture finish.

Static White and Monochrome Colors



## **Finish Options**

**BK** Matte Black Finish





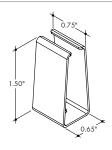




## **Mounting Clips**

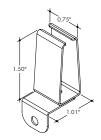
- Mounting Clips are included with Plexineon runs in the appropriate quantity, every 30" of linear/arc length for Standard Clips and every 18" of linear/arc length for Decorative Clips.
- Standard Clips have a stainless steel finish, Decorative Clip finishes match the fixture finishes.
- Standard Clip mounting hole is Ø 0.2", Decorative Clip mounting hole is Ø 0.16".

**5M 75-CLP16-001-00**Surface Mount, Standard Clip



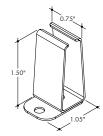
Used for mounting direct to surfaces

**5ML 75-CLP15-001-00** Surface Mount, L-Tab Clip



Used for mounting to adjacent surfaces

**75-CLP17-001-00** Surface Mount, S-Tab Clip



Used for to reduce install time and mounting direct to surfaces with fixture pre-assembled to clips

OX

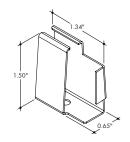
00

01

02

03

**5MV 75-CLP20-001-00**Surface Mount, Vertical Clip



Used to hold fixtures in a vertical orientation

**Clip Finish** 

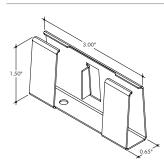
Stainless Steel

Matte Black

Matte Grey

Matte White

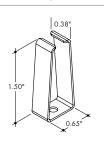
**75-CLP19-001-00**Surface Mount, Standard Joiner Clip



Used to join two fixtures together

SMD 75-CLP36-001-0X

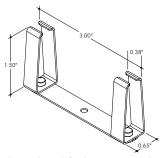
Surface Mount, Decorative Clip



Thinner clip with finish options to match fixtures

75-CLP37-001-0X

Surface Mount, Decorative Joiner Clip



Thinner clip with finish options to match and join two fixtures together for a continuous run

#### 70-TOL02-001-01

Mounting Clip Installation Tool



Use for installation of Plexineon into Mounting Clips

## Static White and Monochrome Colors



## **Additional Material**

• Connectors are included in the Plexineon runs per CCT option selected. Order extras as desired.

### 60-H-0001-08

Female Quick Connect with flying leads

#### 60-H-0002-08

Male Quick Connect with flying leads

#### 60-12-22AWGSBWN

Weatherproof Wire Nut Silicone Filled

### 55-STW02-050-00

50 ft of 14 gauge wire Black jacket, 2 conductors



Female Quick Connect with flying leads can be connected to the Power Supply at the start of a run. Can also be used with the Male Quick Connect to make wire jumpers. Use color suffix –08 for Black, -09 for Grey, or –10 for White



Male Quick Connect with flying leads can be used to make wire jumpers.
Use color suffix –08 for Black, -09 for Grey, or –10 for White



Order 2 per Power Supply



Sunlight, moisture resistant, and flame retardant PVC jacket per UL 1277

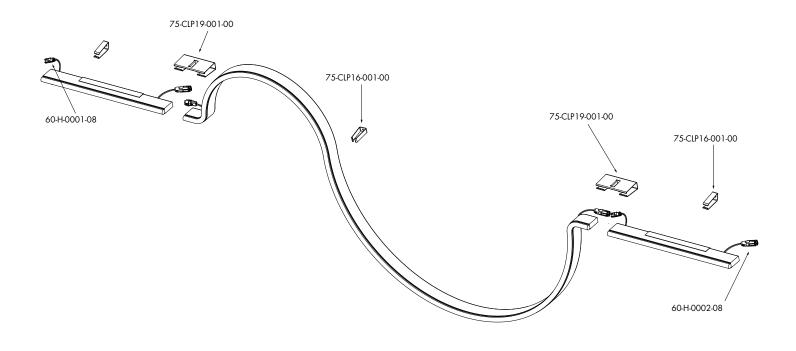
Static White and Monochrome Colors




## Sample Layout

## PX-120-EB-30K-SO-F-SM-GG-B-4-QXXXXX

Plexineon Factory Bend, Standard Mounting Clips





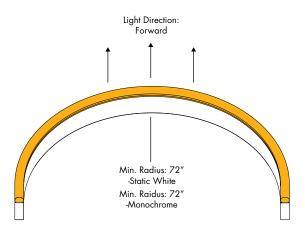
## Static White and Monochrome Colors



### Field Bends

- Field Bends available with Surface Mount installations only.
- Field Bends can be made only in a direction perpendicular to the light output, Horizontal/Easy Bend.
- Field Bendable ship as straight sections which can be bent down to 72" radius min.
- Field Bendable sections do not include rigid c-channel and may not maintain straightness without appropriately placed mounting clips.

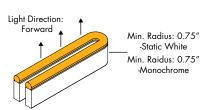
FB Field Bend, Side/Easy Bend



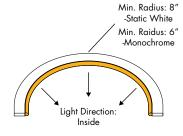
## **Factory Bends**

• Require Custom Drawing submittal and approval.

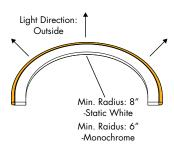
EB Factory Bend, Side/Easy Bend



**HB**Factory Bend, Top/Hard Bend



**HB**Factory Bend, Top/Hard Bend



Static White and Monochrome Colors



## **Common Applications**

Custom Indoor Designs | Coves | Signs | Building Facades | Lobbies | Hallways | Statement Pieces | Restaurants Corporate Offices | Schools | Residential Towers | Parking Garages | Hotels | Bridges | Benches | Airports



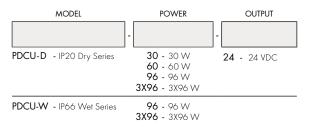
## Static White and Monochrome Colors



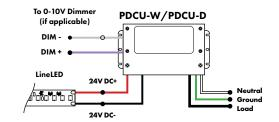
## **Power Supplies**

See Power Supply instructions and spec sheet for wiring information. For a complete list of compatible dimmers, see Compatible Dimming Chart on the Resources page.

#### Universal Power Supply 1% 120VAC - 277VAC



0-10V dims down to 1%, MLV/ELV/TRIAC dims down to 1%. For a complete list of compatible dimmers, see  $\underline{\text{Compatible Dimming Chart}}$  on the Resources page.

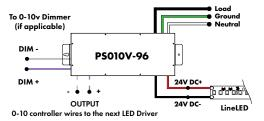


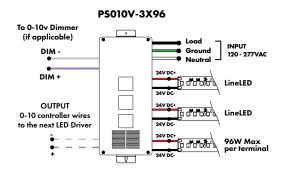
MODELS	PDCU-W 96W	PDCU-W 3X96W	PDCU-D 30W	PDCU-D 60W	PDCU-D 96W	PDCU-D 3X96W
Length	8.66"	11.85"	6.10"	7.93"	8.25"	9.57"
Width	3.73"	4.32"	3.35"	3.35"	4.10"	5.94"
Depth	1.61"	1.81"	1.33	1.32"	1.56"	1.13"

### 0-10V Dimming Power Supplies 0.1% 120VAC - 277VAC




MODELS	96W	3X96
Length	14.40"	15.75"
Width	5.20"	6.62"
Depth	2.60"	4.95"

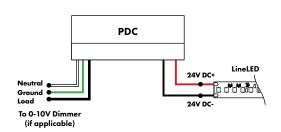




## Triac, MLV, & ELV Compatible Dimmers



MODELS	96W
Length	8.25"
Width	4.10"
Depth	1.56"
•	



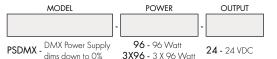
## Static White and Monochrome Colors



## **Power Supplies**

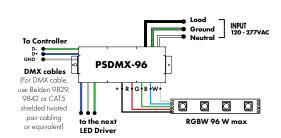
See Power Supply instructions and spec sheet for wiring information. For a complete list of compatible dimmers, see Compatible Dimming Chart on the Resources page.

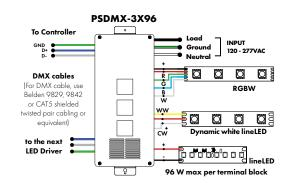
### DMX Dimming Power Supplies 120VAC - 277VAC



Features eldoLED's LINEARdrive configurable dimmable drivers

MODELS	96W	3X96
Length	14.40"	15.75"
Width	5.20"	6.62"
Depth	2.60"	4.95"



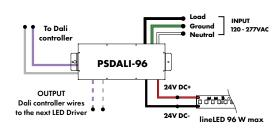


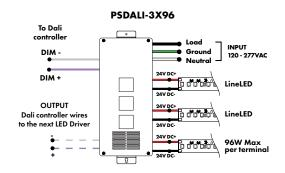
### DALI 0% Dimming Power Supplies 120VAC - 277VAC



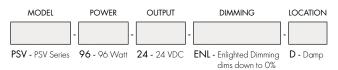
Features eldoLED's LINEARdrive configurable dimmable drivers

Model	96W	3X96
Length	14.40"	15.75"
Width	5.20"	6.62"
Depth	2.60"	4.95"

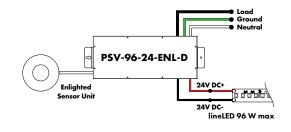




### Enlighted Enabled Dimming Power Supplies 120VAC - 277VAC



Model	96W
Length	14.40"
Width	5.20"
Depth	2.60"



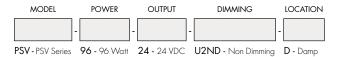
## Static White and Monochrome Colors



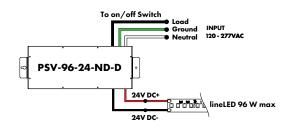
## **Power Supplies**

See Power Supply instructions and spec sheet for wiring information. For a complete list of compatible dimmers, see Compatible Dimming Chart on the Resources page.

#### Non-Dimming Power Supply 120VAC - 277VAC



MODELS	96W
Length	14.40"
Width	5.20"
Depth	2.60"



## **\$\text{LUTRON}\$**

Luminii is a Lutron OEM Advantage Partner

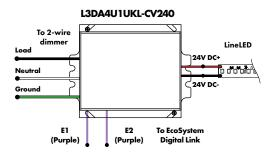
#### **Lutron Power Supplies 1%**

MODEL

|--|

Hi-lume™ 1% EcoSystem Voltage LED driver

MODELS	L3DA4U1UKL-CV240
Length	4.98"
Width	4.00"
Depth	2.62"



## **<b>\$\$LUTRON**®

Luminii is a Lutron OEM Advantage Partner

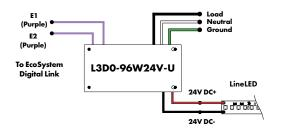
#### **Lutron Power Supplies 0.1%**

MODEL

L3	D0-96W24V-U

 $Hi-lume^{TM}$  O. 1% EcoSystem Voltage LED Driver with Soft-On, Fade-to-Black $^{TM}$  96W max

MODELS	L3D0
Length	10.50"
Width	5.50"
Depth	2.00"



## **In-Ground Power Supplies**



MODELS	Dual Circuit
Length	8.40"
Width	8.30"
Depth	8.10"

