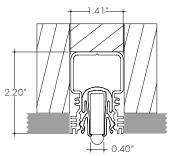
Static White and Monochrome Colors





- For interior accent lighting.
- Neon look providing a crisp, clear line of light visible for
- Mounting Clips are included in the appropriate quantities
- \bullet Operating Temperature: -40° F to 140° F (-40° C to 60°
- 24VDC Class 2
- IK10 and 3G rated
- Wet Rated
- 5 year warranty indoor



In Recessed Extrusion















Technical Information

MODEL	Plexineon							
	Static White (30K)	Red	Blue	Green	Magenta	Teal	Yellow	
OUTPUT OPTIONS				SO				
Lumens Output (3000K)	123 lm/ft	14 lm/ft	11 lm/ft	50 lm/ft	24 lm/ft	60 lm/ft	62 lm/ft	
Average Power Consumption (for a 4' section)	3.2 W/ft	1.2 W/ft	1.4 W/ft	1.5 W/ft	2.6 W/ft	2.9 W/ft	2.7 W/ft	
Wavelength	N/A	622 nm	468 nm	525 nm	567 nm	486 nm	563 nm	
Efficacy	39 lm/W	12.1 lm/W	8.1 lm/W	33.8 lm/W	9.2 lm/W	20.9 lm/W	23.2 lm/W	
Cut Increment				1.97"				
Max Run Length (in series)	30 ft	32ft	32ft	32ft	32ft	32ft	32ft	

Multiplier		TM-30		
(reference - 3000K)	CRI	Rf	R_g	
0.94	90	88	97	
1.00	90	87	97	
1.02	90	87	97	
1.02	90	84	92	
	0.94 1.00 1.02	(reference - 3000K) CRI 0.94 90 1.00 90 1.02 90	(reference - 3000K)	

Ordering Code

MODEL .	RUN LENGTH ¹	BEND -	сст	OUTPUT	LENS	MOUNTING ²	FINISH	POWERFEED POSITION/TYPE
PX-Plexineon	Run length in inches, 6' min, no max run length	SR-Straight Run	27K-2700K 30K-3000K 35K-3500K 40K-4000K B-Blue G-Green T-Teal Y-Yellow R-Red M-Magenta	SO-Standard	F - Frosted	RM-Recessed Mount	BK-Matte Black	B-4-Male Quick Connect One End, Female Quick Connect Other End

Available in 2" increments,+/- ½" tolerance. Run Lengths over 96" (8ft) will be made of equal sections no longer than 96".

Recessed Mount includes all necessary hardware for either mudin or hard ceiling (stone, marble) installation. Blocking above ceiling



Installation Configurations

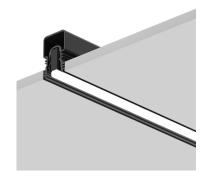
• Position of Plexineon fixtures within Extrusion Housing is adjustable in the field at time of install.



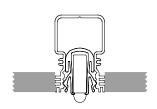
Exposed

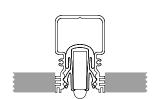


Semi-Recessed



Fully Recessed





Recessed Mounting Components & Tools

• Mounting Hardware is included with Plexineon runs in the appropriate quantity, including Extrusion Housing and Plaster Plate. Order extras as desired. Blocking above ceiling built by others.

75-EXT01-001-00 Extrusion Housing



75-CLP32-001-00

Recessed Mounting Clip

Placed approximately every 30" as well as 2" from the ends Mount to deck or support backing

80-MTPO1-001-00 **End Plate**



Two per continuous run





Two for every Extrusion to Extrusion connection.



80-BSH02-001-00

One per driver connection

above ceiling. Ships in 96" sections, field cut to size

35-EXT01-001-00

Plaster Plate, Mud-in

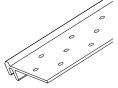
60-12-22AWGSBWN Weatherproof Wire Nut Silicone Filled

70-TOL03-001-00





45-GLU01-001-00



Used for drywall install and mud-in applications



Allows for changing of installation configurations



Protects interior of the Extrusion Housing during mud-in and paint

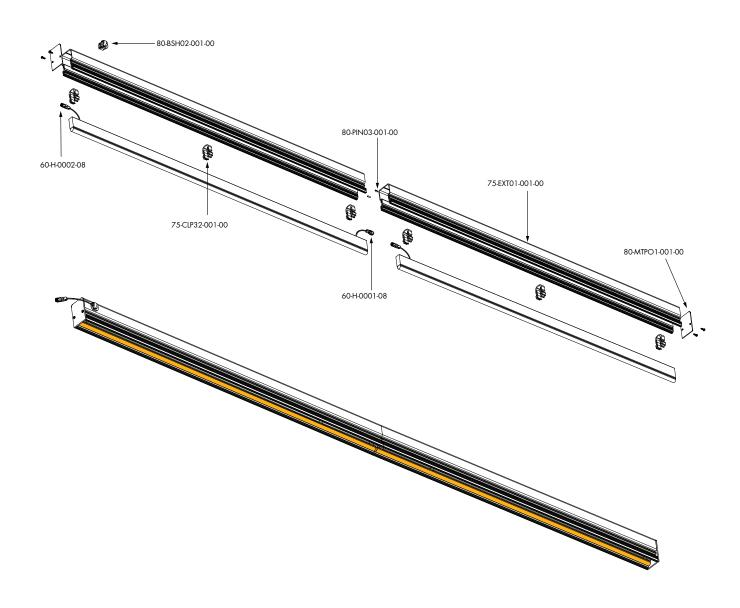


Used to adhere Recessed Mounting Clips to Plexineon fixture

Sample Layout

PX-108-SR-30K-SO-F-RM-BK-B-4

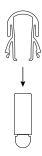
Plexineon Recessed



Static White and Monochrome Colors

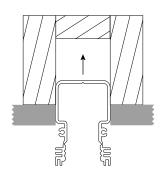


Recessed Mounting Installation

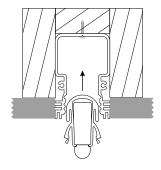


Install Recessed Mounting Clips onto plexineon straight run fixture. Use glue to fill any gaps between clip and fixture.

Note: use 1 clip per approximately every 30".



Build blocking above ceiling plane. Screw onto the support blocking or deck.



Install Plexineon with Recessed Mounting Clips into Extrusion Housing at desired position.

Additional Material

• Sold separately.

60-H-0001-08 Female Quick Connect

Female Quick Connec with flying leads



Female Quick Connect with flying leads can be connected to the Power Supply at the start of a run. Can also be used with the Male Quick Connect to make wire jumpers. Use color suffix –08 for Black, -09 for Grey, or –10 for White

60-H-0002-08Male Quick Connect

Male Quick Conno with flying leads



Male Quick Connect with flying leads can be used to make wire jumpers.
Use color suffix -08 for Black, -09 for Grey, or -10 for White

55-STW02-050-00

50 ft of 14 gauge wire Black jacket, 2 conductors




Sunlight, moisture resistant, and flame retardant PVC jacket per UL 1277



Common Applications

Custom Indoor Designs | Coves | Signs | Building Facades | Lobbies | Hallways | Statement Pieces | Restaurants Corporate Offices | Schools | Residential Towers | Parking Garages | Hotels | Bridges | Benches | Airports



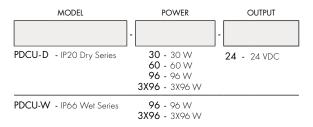
Static White and Monochrome Colors



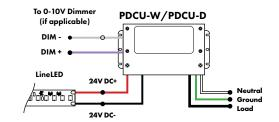
Power Supplies

See Power Supply instructions and spec sheet for wiring information. For a complete list of compatible dimmers, see Compatible Dimming Chart on the Resources page.

Universal Power Supply 1% 120VAC - 277VAC



0-10V dims down to 1%, MLV/ELV/TRIAC dims down to 1%. For a complete list of compatible dimmers, see $\underline{\text{Compatible Dimming Chart}}$ on the Resources page.

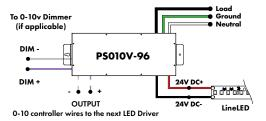


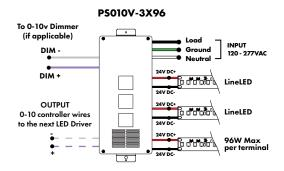
MODELS	PDCU-W 96W	PDCU-W 3X96W	PDCU-D 30W	PDCU-D 60W	PDCU-D 96W	PDCU-D 3X96W
Length	8.66"	11.85"	6.10"	7.93"	8.25"	9.57"
Width	3.73"	4.32"	3.35"	3.35"	4.10"	5.94"
Depth	1.61"	1.81"	1.33	1.32"	1.56"	1.13"

0-10V Dimming Power Supplies 0.1% 120VAC - 277VAC




MODELS	96W	3X96
Length	14.40"	15.75"
Width	5.20"	6.62"
Depth	2.60"	4.95"

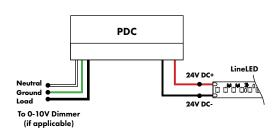




Triac, MLV, & ELV Compatible Dimmers



MODELS	96W
Length	8.25"
Width	4.10"
Depth	1.56"



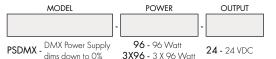
Static White and Monochrome Colors



Power Supplies

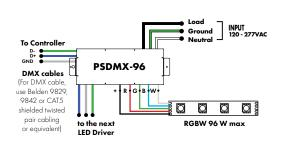
See Power Supply instructions and spec sheet for wiring information. For a complete list of compatible dimmers, see Compatible Dimming Chart on the Resources page.

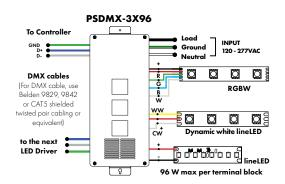
DMX Dimming Power Supplies 120VAC - 277VAC



Features eldoLED's LINEARdrive configurable dimmable drivers

MODELS	96W	3X96
Length	14.40"	15.75"
Width	5.20"	6.62"
Depth	2.60"	4.95"



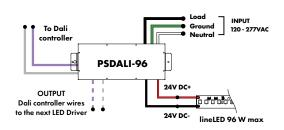


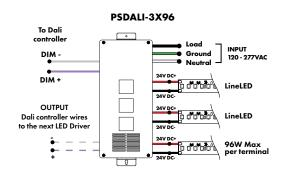
DALI 0% Dimming Power Supplies 120VAC - 277VAC



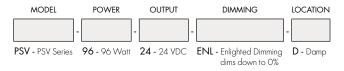
Features eldoLED's LINEARdrive configurable dimmable drivers

Model	96W	3X96
Length	14.40"	15.75"
Width	5.20"	6.62"
Depth	2.60"	4.95"

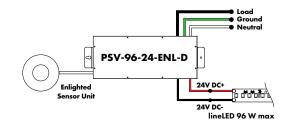




Enlighted Enabled Dimming Power Supplies 120VAC - 277VAC



Model	96W
Length	14.40"
Width	5.20"
Depth	2.60"



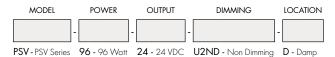
Static White and Monochrome Colors



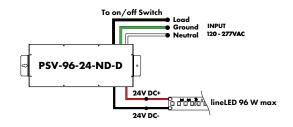
Power Supplies

See Power Supply instructions and spec sheet for wiring information. For a complete list of compatible dimmers, see Compatible Dimming Chart on the Resources page.

Non-Dimming Power Supply 120VAC - 277VAC



MODELS	96W
Length	14.40"
Width	5.20"
Depth	2.60"



\$\text{LUTRON}\$

Luminii is a Lutron OEM Advantage Partner

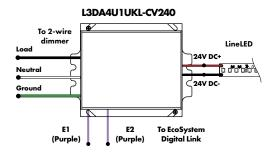
Lutron Power Supplies 1%

MODEL

	_
L3DA4U1UKL-CV240	
202711010112 01210	

Hi-lume™ 1% EcoSystem Voltage LED driver

MODELS	L3DA4U1UKL-CV240
Length	4.98"
Width	4.00"
Depth	2.62"



\$\$LUTRON

Luminii is a Lutron OEM Advantage Partner

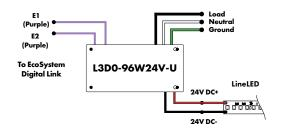
Lutron Power Supplies 0.1%

MODEL

ı	3D0-96W24V-U

 $Hi\text{-lume}^{TM}$ 0.1% EcoSystem Voltage LED Driver with Soft-On, Fade-to-Black TM 96W $_{\text{max}}$

MODELS	L3D0
Length	10.50"
Width	5.50"
Depth	2.00"



In-Ground Power Supplies



MODELS	Dual Circuit
Length	8.40"
Width	8.30"
Depth	8.10"

