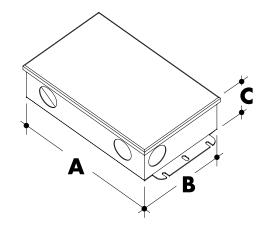
# PDCU-D Pure DC® Universal Power Supply - Installation Instructions

Models PDCU-W-96-24 & PDCU-W-3x94 -24

### Please read all instructions prior to installation and keep for future reference!

This power supply is to be installed in accordance with Article 450 of the National Electrical Code. The power supply must be installed in a well ventilated area and free from explosive gasses and vapors. Proper operation requires the free flow of air. As this power supply is hardwired, it should only be installed by a qualified electrician. UL class 2 recognized

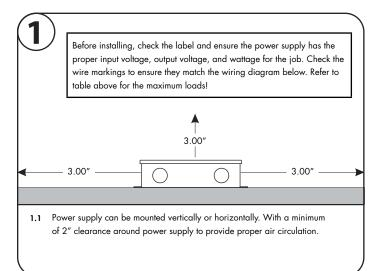


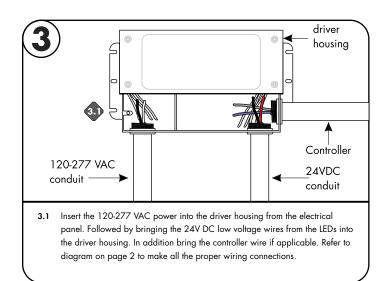
	i -
MODELS	PDCU-W-3x96-24
MAX Load	3x96 watts
A. Length	11.85″
B. Width	4.32″
C. Depth	1.81″
Net Weight	5.2 lbs

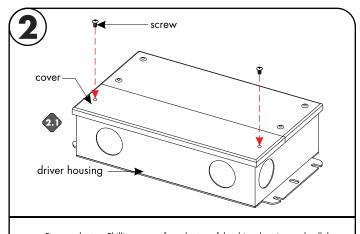
REVO.1

02132024

1/2







2.1 Remove the two Phillips screws from the top of the driver housing and pull the cover off to expose the driver wires.

\*LUMINII RESERVES THE RIGHTS TO CHANGE SPECIFICATION & INSTRUCTION WITHOUT NOTICE

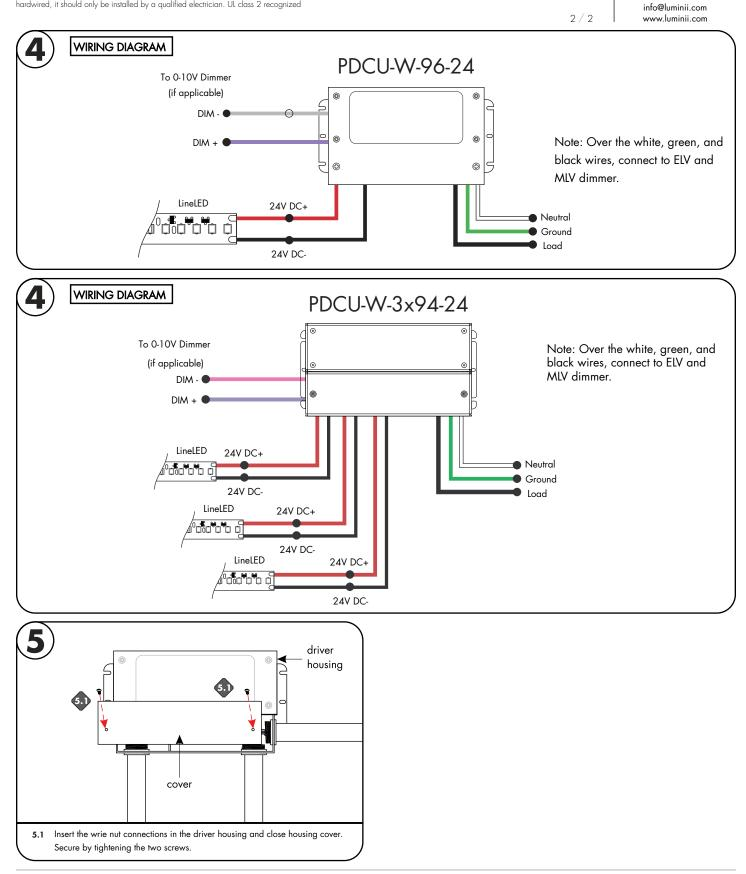


# PDCU-D Pure DC® Universal Power Supply - Installation Instructions

Models PDCU-W-96-24 & PDCU-W-3x94 -24

### Please read all instructions prior to installation and keep for future reference!

This power supply is to be installed in accordance with Article 450 of the National Electrical Code. The power supply must be installed in a well ventilated area and free from explosive gasses and vapors. Proper operation requires the free flow of air. As this power supply is hardwired, it should only be installed by a qualified electrician. UL class 2 recognized



🕲 📶 Umir

7777 Merrimac Ave

Niles, IL 60714

T 224.333.6033

F 224.757.7557

LISTED

REVO.1

02132024