



### **Features**

Kurba Vertical Dynamic White is a direct view, small profile, energy efficient and flexible LED strip suitable for wet locations capable of vertical/top bends up to 6" radius. Built with robust factory made power feeds or joiners, Kurba Vertical Dynamic White mounts to a specifically designed aluminum extruded channel.

## **Applications**

Outdoor wet location

# **Operating Voltage**

## **Operating Temperature**

-4°F to 113°F (-20°C to 45°C)

# Average Life

50,000 hours

### **Approvals**

Class 2 wet listed, IP67

## Warranty

3 years













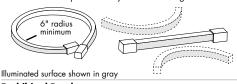


### **Technical Information**

Model	KBL-F-V-DW19K27K				
LEDs/ft		44			
	19K:	27K:	All On:		
Light Output	55 lm/ft	55 lm/ft			
Average Power Consumption at 4'		3.65 W/ft			
Ordering Increment	3.28"				
Maximum Run Length (In Series)		26'			

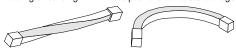
### **Constraints**

## Bend LED in these positions only to avoid damage



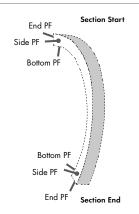
# **Prohibited Bends**

Twisting or bending LED in these positions will cause damage

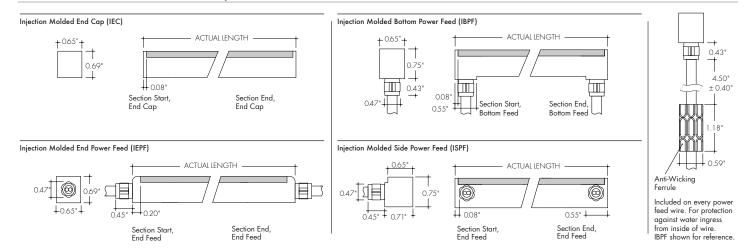


Illuminated surface shown in gray Note: for horizontal bends refer to Luminii KBM series Do not make sharp bends near the endcap

### **Power Feed Locations**



## Section Start/End Power Feed Options



Ordering Code



<sup>1 - 6-8</sup> weeks lead time. Kurba injected-molded orders are non-cancellable. IEPF, IBPF, ISPF cannot be mixed and matched from Start to End except with IEC

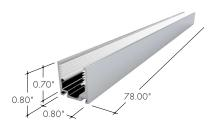
<sup>2 -</sup> ISPF Side power feeds selected for both Section Start and End will be located on the same side of the strip

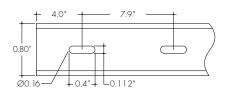


## **Mounting Accessories & Optional Connectors**

### MC-NFS-KBL-F-V-78

Mounting Channel with Grip, 78"

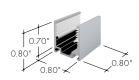


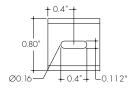


Aluminum mounting channel providing grip. For use with light strip mounted to the ceiling.

### MB-KBL-F-V-ST

Mounting Bracket with Grip



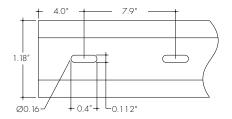


Aluminum mounting bracket providing grip. For use with light strip mounted to the ceiling. 1 recommended every  $8\,\mathrm{in}$ .

### MC-FS-KBL-F-V-78

Flanged Mounting Channel with grip, 78"





Flanged aluminum mounting channel providing grip. For use with light strip mounted to the ceiling.

### MC-BNS-KBL-F-V-34

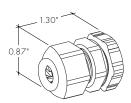
Bendable Mounting Channel with grip, 34"



Bendable stainless steel mounting channel providing grip. For use with light strip mounted to the ceiling.

## LVSP-WET-CM

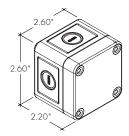
Connector



Low voltage splice box wet cable management, gray.

# LVSP-WET

Splice Box



Wet rated, low voltage splice box, gray.



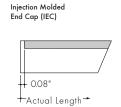
### **Power Consumption Per Fixture Length**

Based on operation with PSD series of power supplies. Use Acutal Length for Order Code Entry Tolerance for Actual Lengths less than 6 ft is  $\pm$ 0.2", Actual Lengths between 6 ft and 16 ft is  $\pm$ 0.3", and Actual Lengths greater than 16 ft is  $\pm$ 0.6"

#### KBL-F-V-DW19K27K

Actual Length [inches]			Actual Length [inches]				Actual Length [inches]							
Nominal Length [inches]	w	IEPF IEPF	IEPF IEC	IEC IBPF ISPF	Nominal Length [inches]	w	IEPF IEPF	IEPF IEC	IEC IBPF ISPF	Nominal Length [inches]	w	IEPF IEPF	IEPF IEC	IEC IBPF ISPF
4	_	-	-	-	112	34.1	111.9	111.8	111.7	220	67.1	220.2	220.1	220
7	2.1	7	6.8	6.7	115	35.1	115.2	115.1	115	223	68.1	223.5	223.4	223.2
10	3.1	10.2	10.1	10	(10 ft) 118	36.1	118.5	118.4	118.3	(19 ft) 227	69.1	226.8	226.6	226.5
(1 ft) 14	4.1	13.5	13.4	13.3	122	37.1	121.8	121.7	121.5	230	70.1	230	229.9	229.8
17	5.1	16.8	16.7	16.6	125	38.1	125.1	124.9	124.8	233	71.1	233.3	233.2	233.1
20	6.1	20.1	20	19.8	128	39.1	128.3	128.2	128.1	237	72.1	236.6	236.5	236.4
(2 ft) 23	<i>7</i> .1	23.4	23.2	23.1	(11 ft) 132	40.1	131.6	131.5	131.4	(20 ft) 240	73.1	239.9	239.8	239.7
27	8.1	26.6	26.5	26.4	135	41.1	134.9	134.8	134.7	243	74.1	243.2	243.1	242.9
30	9.1	29.9	29.8	29.7	138	42.1	138.2	138.1	137.9	246	75.1	246.5	246.3	246.2
33	10.1	33.2	33.1	33	141	43.1	141.5	141.4	141.2	250	76.1	249.7	249.6	249.5
(3 ft) 36	11.1	36.5	36.4	36.2	(12 ft) 145	44.1	144.8	144.6	144.5	(21 ft) 253	<i>77</i> .1	253	252.9	252.8
40	12.1	39.8	39.6	39.5	148	45.1	148	147.9	147.8	256	78.1	256.3	256.2	256.1
43	13.1	43	42.9	42.8	151	46.1	151.3	151.2	151.1	260	79.1	259.6	259.5	259.3
46	14.1	46.3	46.2	46.1	(13 ft) 155	47.1	154.6	154.5	154.4	(22 ft) 263	80.1	262.9	262.7	262.6
(4 ft) 50	15.1	49.6	49.5	49.4	158	48.1	157.9	157.8	157.6	266	81.1	266.1	266	265.9
53	16.1	52.9	52.8	52.7	161	49.1	161.2	161	160.9	269	82.1	269.4	269.3	269.2
56	1 <i>7</i> .1	56.2	56.1	55.9	164	50.1	164.4	164.3	164.2	273	83.1	272.7	272.6	272.5
(5 ft) 59	18.1	59.5	59.3	59.2	(14 ft) 168	51.1	167.7	167.6	167.5	(23 ft) 276	84.1	276	275.9	275.7
63	19.1	62.7	62.6	62.5	171	52.1	171	170.9	170.8	279	85.1	279.3	279.1	279
66	20.1	66	65.9	65.8	174	53.1	174.3	174.2	174	282	86.1	282.5	282.4	282.3
69	21.1	69.3	69.2	69.1	178	54.1	177.6	177.4	177.3	286	87.1	285.8	285.7	285.6
(6 ft) 73	22.1	72.6	72.5	72.3	(15 ft) 181	55.1	180.8	180.7	180.6	(24 ft) 289	88.1	289.1	289	288.9
76	23.1	75.9	75.7	75.6	184	56.1	184.1	184	183.9	292	89.1	292.4	292.3	292.1
79	24.1	79.1	79	78.9	187	57.1	187.4	187.3	187.2	296	90.1	295.7	295.5	295.4
(7 ft) 82	25.1	82.4	82.3	82.2	(16 ft) 191	58.1	190.7	190.6	190.4	(25 ft) 299	91.1	298.9	298.8	298.7
86	26.1	85.7	85.6	85.5	194	59.1	194	193.8	193.7	302	92.1	302.2	302.1	302
89	27.1	89	88.9	88.7	197	60.1	197.2	197.1	197	305	93.1	305.5	305.4	305.3
92	28.1	92.3	92.1	92	200	61.1	200.5	200.4	200.3	309	94.1	308.8	308.7	308.5
(8 ft) 96	29.1	95.5	95.4	95.3	(17 ft) 204	62.1	203.8	203.7	203.6	(26 ft) 312	95.1	312.1	311.9	311.8
99	30.1	98.8	98.7	98.6	207	63.1	207.1	207	206.8	Note: ell ::a	duos ara	" rounded to t	ne nearest ()	1 inch

Note: all values are rounded to the nearest 0.1 inch



102.1

105.4

108.7

102

105.3

108.5

101.9

105.1

108.4

102

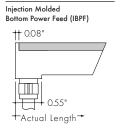
105

(9 ft) 109

31.1

32.1

33.1



210

214

(18 ft) 217

64.1

65.1

66.1

210.4

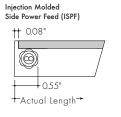
213.6

216.9

210.2

213.5

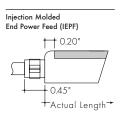
216.8



210.1

213.4

216.7






## **Power Supplies**

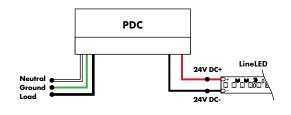
See fixture and power supply instructions & spec sheet for wiring information. Dimming possible in select models - view Luminii website for list of compatible dimmers.

\*For Warm Dim only

#### Triac, MLV, ELV, & PWM Compatible Dimmers




MODELS	96W
Length	8.25"
Width	4.10"
Depth	1.56"



\*For Dynamic White only

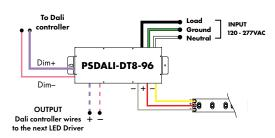
\*For Dynamic White only

### DALI 0% Dimming Power Supplies 120VAC - 277VAC



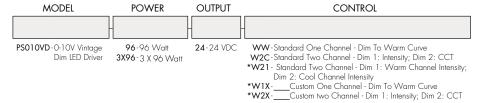
Features eldoLED's LINEARdrive configurable dimmable drivers

Model	96W
Length	14.40"
Width	5.20"
Depth	2.60"



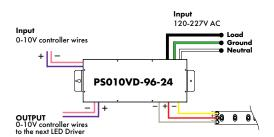
# Customizable Dim to Warm or Variable White via 0 - 10V

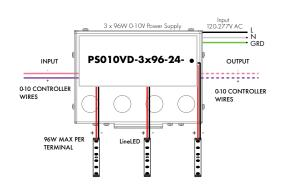
(for tunable white or warm dimming control of Dynamic option)



MODELS 96W 3X96 Length 14.40" 15.00" 5.20" 6.61" Width Depth 2.60" 4.56"

Requires a 0-10V controller to work properly \*For 96 only, not an option for 3X96.





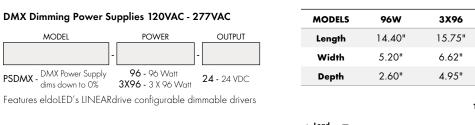
# Kurba Large Vertical Dynamic White

# Flexible LED strip - 24 VDC

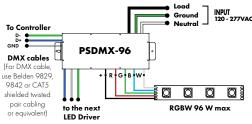


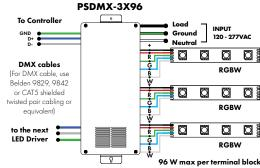
## **Power Supplies**

See fixture and power supply instructions & spec sheet for wiring information. Dimming possible in select models - view Luminii website for list of compatible dimmers.



\*For RGB and RGBW only





#### Non-Dimming Power Supply 120VAC - 277VAC

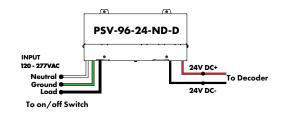


Requires a controller and a decoder to work properly

^	MODELS	96W
A	Length	14.40"
В	Width	5.20"
	Depth	2.60"

\*For Dynamic White, RGB, RGBW and Pixel

\*With controller only



### **DMX Decoder**

DMX signal to RGBW decoder (required to operate DMX controller)



Translates controller DMX512 programs for RGB and white LED strips.

Unique DMX address for the decoder can be set easily and displayed by the numeric display on the case. Changing and resetting the DMX address requires manual input.

Use power repeater to expand output.

## **Operating Voltage**

12-36 VDC

### **Power Capacity**

up to 96W at 24V

ORDERING CODE

MODEL

## DDMX-RGBW

DDMX-RGBW - DMX decoder

### **Operating Temperature Range**

from -4°F to +122°F in case



### Touch DMX Controller

Touchscreen digital LED controller



MODEL

TSDMX-E

TSDMX-E - Touchscreen DMX controller

Programmable advanced DMX512 lighting controller featuring a touch-screen interface. Operates as stand alone controller or integrated with most architectural lighting control systems. Can controller endless DMX512 enabled devices.

Mounts to standard single or dual gang wall box with the included power supply inside the junction box. Terminal block design for power and data connections.

#### Features

- Sleek glass design which sits 0.43" from the wall
- Graphical color display to show selected environment
- Color/dimmer/speed palette
- Color temperature mixing
- Touch sensitive buttons. No mechanical parts
- Touch sensitive wheel allows for accurate color selection
- Multi-zone microSD memory
- Multi-room control with 500 scenes, 10 zones
- 1024 DMX channels, Control 340 RGB fixtures
- USB & Ethernet connectivity for programming and control

### **Power Supply**

7 VDC (included)

### **Programmability**

PC, Mac, Tablet, Smartphone

### **Output Signal**

DMX512 (1024 channels)


#### **Color Parameters**

- Brightness
- Saturation
- Speed of color changing sequence
- Fading / dimming / brightness

## DMX-1Z-RGBW, DMX-3Z-RGBW

RGBW LED 1 or 3 Zone Controller





DMX-DMX 3Z-Three Zone RGBW-RGBW Controller 1Z-One Zone

DMX /Wireless RGB-W wall-mount controller controls DMX lighting fixtures, wireless control of RGB-W lighting fixture or use both simultaneously. Fits in any standard US switch box. Includes all the outputs in the back of the controller.

Control brightness levels with a single touch, personalize and memorize 3 different scenes, and even create 3 variations of white.

The SR-DMX-SPI is a smart LED pixel decoder that controls RGB/RGBW pixel LED strips with SPI signal. Designed with an OLED backlit panel, the pixel controller allows for easy configuration of most settings.

#### **Features**

- 2 in 1 in-Wall Controller: DMX Control or Wireless RGB-W
- 65,000 Color Options, Dimming and Speed Control
- Memory Function
- 50 Foot Wireless Range
- Easily Fits Standard US Switch Boxes
- Touch Sensitive Glass Surface
- Includes 10 Built in Programs, or Create and Play Your Own

### **Operating Voltage**

12 - 24V DC

### **Color Parameters**

- Brightness
- Saturation
- Primary colors
- Fading
- Color changing speed

#### Smart Pixel Decoder

SPI signal to DMX signal decoder



Model
SR-DMX-SPI
SR-DMX-SPI - Smart Pixel Decoder

Features

\*For pixel only.

2 in 1 in-Wall Controller: DMX Control or Wireless RGB-W

Four push buttons are available for control of the LED functions.

- SPI signal output for RGB/RGBW pixel light control
- DMX512 controllable and RF/WIFI remote controllable
- Capable of addressing up to 1020 RGB pixels & 765 RGB pixels
- OLED panel allows for easy configuration

## **Operating Voltage**

12 - 36V DC

Power capacity

up to 96W at 24V

Operating temperature range

from -4°F to +122°F in case