

### **UNDER CABINET**

An essential task light with the capability to accentuate beautiful backsplashes. Deliver the perfect amount of light for people to cook and enjoy their favorite dishes in the comfort of their kitchens. Backsplashes and counter tops are key features to a variety of interior design styles and moods. Accentuate them well to make a stylish, practical, and flexible addition to any kitchen.

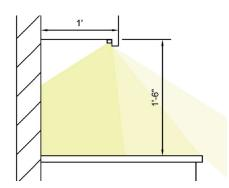
### **UNDER CABINET KITCHEN DESIGN GUIDE**



### **COUNTER DIRECT**

#### **DETAIL**

Bright and direct. Best for providing task light.



#### RENDER



#### **RECOMMENDED LUMINAIRE(S)**

Kendo M Static White

Part Number: KM-(length)-72SO-27K-F-FC-(finish)-(power feed info) Power Supply: PDCU-D-96-24

Kendo M Warm Dim

Part Number: KM-(length)-WD68SO-19K-27K-F-FC-(Finish)-(Power Feed Info) Power Supply: PDC-96-24

Kendo M Wet (Exterior)

Part Number: KMW-(length)-72HO-27K-F-FC-SA-(Power Feed Info) Power Supply: PDCU-W-96-24

#### TAPE & CHANNEL (For Field Assembly)

Channel: KMC-(length)-F-

Static White: LL42-HO-27K-SL-NC-(power feed info)
Power Supply: PDCU-D-96-24

Warm Dim: LLWD68-19K-27K-SL-NC-(length)-(power feed info)
Power Supply: PDC-96-24

Static White Wet: LL42WET-T-VHO-27K-(power feed info)

Power Supply: PDCU-W-96-24



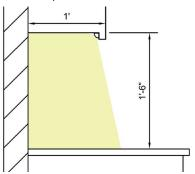
**KENDO M** 



## **BACKSPLASH WASH**

#### **DETAIL**

Soft and indirect. Best for a concealing the source. Provides task light while washing the backsplash.



#### RENDER



#### RECOMMENDED LUMINAIRE(S)

Kendo 45MR Static White

Part Number: K45M-(length)-72SO-27K-RF-FC-(finish)-(power feed info) Power Supply: PDCU-D-96-24

Kendo 45MR Warm Dim

Part Number: K45M-(length)-72SO-27K-RF-FC-(Finish)-(Power Feed Info) Power Supply: PDC-96-24

Kendo 45M Wet (Exterior)

Part Number: K45MW-(length)-72HO-27K-F-FC-SA-(Power Feed Info) Power Supply: PDCU-D-96-24

#### TAPE & CHANNEL (For Field Assembly)

Channel: K45RC-(length)-F-

Static White: LL42-HO-27K-SL-NC-(power feed info)
Power Supply: PDCU-D-96-24

Warm Dim: LLWD68-19K-27K-SL-NC-(length)-(power feed info)
Power Supply: PDC-96-24

Static White Wet: LL42WET-T-VHO-27K-(power feed info)

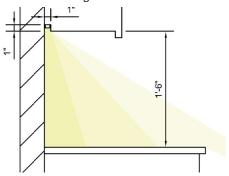
Power Supply: PDCU-W-96-24



## **BACKSPLASH GRAZE**

#### DETAIL

Dynamic and direct. Best for featuring textured backsplashes while providing usable task light. Ideal for exterior kitchens.



#### RENDER



#### **RECOMMENDED LUMINAIRE(S)**

Kendo S Static White

Part Number: KS-(length)-72SO-27K-F-FC-(finish)-(power feed info) Power Supply: PDCU-D-96-24

Kendo S Warm Dim

Part Number: KS-(length)-WD68SO-19K-27K-F-FC-(finish)-(power feed info) Power Supply: PDC-96-24

Kendo S Wet (Exterior)

Part Number: KSW-(length)-72HO-27K-F-FC-SA-(Power Feed Info) Power Supply: PDCU-W-96-24

**TAPE & CHANNEL** (For Field Assembly)

Channel: KMC-(length)-F-

Static White: LL42-HO-27K-SL-NC-(power feed info)
Power Supply: PDCU-D-96-24

Warm Dim: LLWD68-19K-27K-SL-NC-(length)-(power feed info)
Power Supply: PDC-96-24

Static White Wet: LL42WET-T-VHO-27K-(power feed info)

Power Supply: PDCU-W-96-24






#### NOTES

- 1) 24K, 27K, 30K, 35K color temperatures recommended for High End Residential.
- 2) Additional lumen packages are available. Refer to specification sheets.
- 3) Silver, Black, White, Bronze finishes are standard; new premium finishes available







### **TOE-KICK**

A modern accent. Consider the addition of toe-kicks for a tasteful flair to modern residences. Need something a little softer? Choose indirect toe-kicks — they even prevent glare on glossy floors and work perfectly for curved millwork pieces. For exterior kitchens and hardscapes, consider a grazing toe-kick to provide far reaching low-level illumination without ruining the night landscape with harsh overhead lighting.

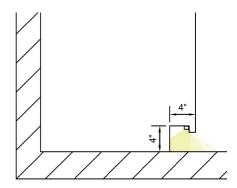
### **TOE-KICK KITCHEN DESIGN GUIDE**

# **III**luminii hōm

#### **DIRECT**

#### **DETAIL**

Bright and direct. Traditional accent to provide low-level illumination.



#### RENDER



Rendo S Static White
Part Number: KS-(length)-72SO-27K-F-FC-SA-(power feed info)
Power Supply: PDCU-D-96-24

Kendo S Warm Dim
Part Number: KS-(lengt

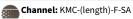
Part Number: KS-(length)-WD69SO-19K-27K-F-FC-SA-(power feed info) Power Supply: PDC-96-24

Kendo S Wet (Exterior)

Part Number: KMW-(length)-72SO-27K-F-FC-SA(power feed info)

Power Supply: PDCU-W-96-24

**TAPE & CHANNEL** (For Field Assembly)



Static White: LL42-HO-27K-SL-NC-(power feed info)-(length)
Power Supply: PDCU-D-96-24

Warm Dim: LLWD68-19K-27K-SL-NC-(power feed info)-(length)
Power Supply: PDC-96-24

Static White Wet: LL42WET-T-VHO-27K-(power feed info)-(length)
Power Supply: PDCU-W-96-24

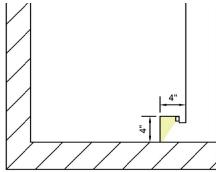




### **INDIRECT**

#### **DETAIL**

Soft and indirect. Best for glossy floors to avoid unwanted reflection or for a curved millwork where straight runs are not possible.



#### RENDER



Kendo S Static White
Part Number: KS-(length)-72SO-27K-F-FC-SA-(power feed info)
Power Supply: PDCU-D-96-24

🦲 Kendo S Warm Dim

Part Number: KS-(length)-WD69SO-19K-27K-F-FC-SA-(power feed info) Power Supply: PDC-96-24

Kendo S Wet (Exterior)

Part Number: KMW-(length)-72SO-27K-F-FC-SA-(power feed info) Power Supply: PDCU-W-96-24

TAPE & CHANNEL (For Field Assembly)

Channel: KMC-(length)-F-SA

Static White: LL42-HO-27K--SL-NC-(power feed info)-(length)
Power Supply: PDCU-D-96-24

Warm Dim: LLWD68-19K-27K-SL-NC-(power feed info)-(length)
Power Supply: PDC-96-24

Static White Wet: LL42WET-T-VHO-27K-(power feed info)-(length)
Power Supply: PDCU-W-96-24



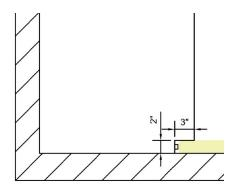
**KENDO S** 



#### GRAZE

#### **DETAIL**

Dynamic and direct, for a dramatic look. Best for exterior kitchens and hardscapes.



#### RENDER



Kendo S Static White
Part Number: KS-(length)-72SO-27K-F-FC-SA-(Power
Feed Info)
Power Supply: PDCU-D-96-24

### Kendo S Warm Dim

Part Number: KS-(length)-WD69SO-19K-27K-F-FC-SA-(power feed info) Power Supply: PDC-96-24

Kendo S Wet (Exterior)

Part Number: KMW-(length)-72SO-27K-F-FC-SA-(power feed info) Power Supply: PDCU-W-96-24

TAPE & CHANNEL (For Field Assembly)

Channel: KMC-(length)-F-SA

Static White: LL42-HO-27K--SL-NC-(power feed info)-(length)
Power Supply: PDCU-D-96-24

Warm Dim: LLWD68-19K-27K-SL-NC-(power feed info)-(length)

Power Supply: PDC-96-24

Static White Wet: LL42WET-T-VHO-27K-(power feed info)-(length)
Power Supply: PDCU-W-96-24








#### NOTES

- 1) 24K, 27K, 30K, 35K color temperatures recommended for High End Residential.
- 2) Additional lumen packages are available. Refer to specification sheets.
- 3) Silver, Black, White, Bronze finishes are standard; new premium finishes available





### **OVER CABINET**

For a traditional approach to support downlighting, go with an accent that provides low-level cove simulation. Or even provide a replacement for downlighting in small kitchens with exposed ceilings. For kitchens with tall ceilings, the addition of over cabinet lighting will highlight the vertical plane and wash the ceiling to give the room a greater sense of scale.

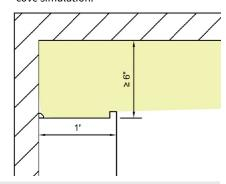
### **OVER CABINET** KITCHEN DESIGN GUIDE

# **III**luminii hōm

## **FORWARD THROW ACCENT**

#### **DETAIL**

Soft and indirect. Traditional accent to highlight the vertical place and provide cove simulation.



#### RENDER



Kendo 45M Static White

Part Number: K45M-(length)-72SO-27K-F-FC-SA-(power feed info) Power Supply: PDCU-D-96-24



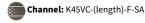
Part Number: K45M-(length)-WD68SO-19K-27K-F-FC-SA-(power feed info)

Power Supply: PDC-96-24

#### Kendo 45M Wet (Exterior)

Part Number: K45MW-(length)-72SO-27K-F-FC-SA-(power feed info) Power Supply: PDCU-D-96-24

TAPE & CHANNEL (For Field Assembly)



Static White: LL42-HO-27K-(power feed info)-(length) Power Supply: PDCU-D-96-24

Warm Dim: LLWD68-19K-27K-(power feed info)-

(length) Power Supply: PDC-96-24

Static White Wet: LL42WET-T-VHO-27K-(power feed info)-(length) Power Supply: PDCU-W-96-24

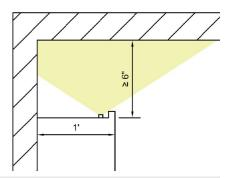


KENDO 45M

## **UPLIGHT ACCENT**

#### **DETAIL**

Soft and indirect. Traditional accent.



RENDER



**Kendo M Static White** 

Part Number: KM-(length)-72SO-27K-F-FC-SA-(power feed info)

Power Supply: PDCU-D-96-24

#### Kendo M Warm Dim

Part Number: KM-(length)-WD69SO-19K-27K-F-FC-SA-(power feed info)

Power Supply: PDC-96-24

#### Kendo M Wet (Exterior)

Part Number: KMW-(length)-72SO-27K-F-FC-SA-(power feed info)

Power Supply: PDCU-W-96-24

**TAPE & CHANNEL** (For Field Assembly)

Channel: KMC-(length)-F-

Static White: LL42-HO-27K-(power feed info)-(length)

Power Supply: PDCU-D-96-24

Warm Dim: LLWD68-19K-27K-(power feed info)-(length)

Power Supply: PDC-96-24

Static White Wet: LL42WET-T-VHO-27K-(power feed info)-(length)

Power Supply: PDCU-W-96-24

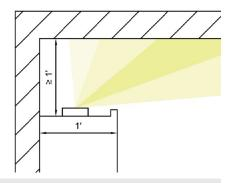




## **HIGH OUT-PUT COVE**

#### **DETAIL**

Bright and indirect. Provides cove replacement suitable for general room illumination.



RENDER



#### MCOVE REC

Part Number: M-REC-(length)-LL72VHO-27K-LT-Power Supply: PDCU-D-96-24

#### MCOVE REC

Part Number: M-REC-(length)-LL72VHO-27K-LT-Power Supply: PDCU-D-96-24

**TAPE & CHANNEL** (For Field Assembly)

N/A













1) 24K, 27K, 30K, 35K color temperatures recommended for High End Residential.

2) Additional lumen packages are available. Refer to specification sheets. 3) Silver, Black, White, Bronze finishes are standard; new premium finishes available

REV1.1 09142021 **PAGE 7 OF 10** www.luminiihom.com tel: 224-333-6033





Luminii part numbers and specifications are subject to change at any time.

Please refer to specification sheets on Luminii.com for the most up to date information or contact your local sales representative for more details.

Luminii Design Guides are intended to provide inspiration; please consult with your design professional, contractor, or electrician prior to purchase.

Have additional questions? Luminii is here to help.

Contact us anytime and we will help guide you to find the perfect products for any application.