
**LUMINII HŌM** Master Bath Design Guide **III**luminii





# **VANITY**

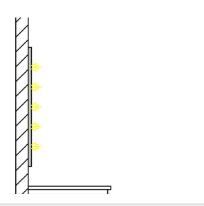
As bathroom lighting continues to become more important, there is no greater application than vanity lighting. The primary light source for tasks, as well as a beautifying accent, vanity lighting is essential to any well-lit bathroom. Decorative over-mirror or mirror adjacent sconces may be used for a traditional look. For a modern look, consider decorative pendants, recessed mud-in lighting, or the integration of LEDs into the mirror itself.



# **WALL SCONCES**

**DETAIL** 

# Classic and Easy Installation **Direct Illumination**



# **SELECT LUMINAIRE SPECIFICATIONS**

Refer to Specification Sheet for More Information.



# RENDER

**RENDER** 

SECTION



# **RECOMMENDED LUMINAIRE(S)**



Part Number: CLQW-(length)-(HO options)-27K-F-(finish)

\*Power Supply: PDCU-D-96-24

ELV power supplies available to fit in J-box

#### TAPE & CHANNEL (For Field Assembly)

LED Tape: N/A Extrusion: N/A Power Supply: N/A

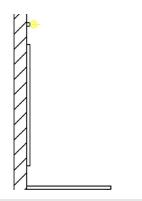




# **WALL SCONCES**

#### SECTION **DETAIL**

Classic and Easy Installation **Direct Illumination** 



# **SELECT LUMINAIRE SPECIFICATIONS**

Refer to Specification Sheet for More Information.



- 24 VDC Class 2
- 90+ CRI

# **RECOMMENDED LUMINAIRE(S)**

CLAREO WALL
Part Number: CLQW-(length)-(HO options)-27K-F-(finish)

Power Supply: PDCU-D-96-24

ELV power supplies available to fit in J-box

## TAPE & CHANNEL (For Field Assembly)

**LED Tape:** N/A Extrusion: N/A Power Supply: N/A





# NOTES

- 1) 24K, 27K, 30K, 35K color temperatures recommended for High End Residential.
- 2) Additional lumen packages are available. Refer to specification sheets.
- 3) Silver, Black, White, Bronze finishes are standard; New premium finishes available, contact factory for more information.



- Dot Free w/ Frosted Lens
- 5-Year Warranty





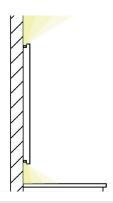


# **DIRECT MIRROR SURROUND**

## DETAIL

### SECTION

Ambient illumination. Modern accent. Supplementary downlight recommended.



## **SELECT LUMINAIRE SPECIFICATIONS**

Refer to Specification Sheet for More Information.





### RENDER



#### **RECOMMENDED LUMINAIRE(S)**

# **Kendo M Static White**

Part Number: KM-(length)-72HO-27K-F-FC-SA-(power feed info) Power Supply: PDCU-D-96-24

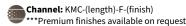
### Kendo M Warm Dim

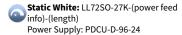
Part Number: KM-(length)-WD68SO-19K-27K-F-FC-(finish)-(power feed info) Power Supply: PDC-96-24

# Kendo M Wet (Exterior)

Part Number: KMW-(length)-72HO-27K-F-FC-(finish)-(power feed info)

# TAPE & CHANNEL (For Field Assembly)





Warm Dim: LLWD68-19K-27K-(power feed info)-(length) Power Supply: PDC-96-24

Static White Wet: LL42WET-T-VHO-27K-(power feed info)-(length)

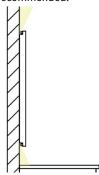
Power Supply: PDCU-W-96-24

# **INDIRECT MIRROR SURROUND**

# **DETAIL**

# SECTION

Ambient accent. Best for powder rooms and water closets where lower light levels are desired. Supplementary downlight recommended.



### **SELECT LUMINAIRE SPECIFICATIONS**

Refer to Specification Sheet for More Information.





# **RENDER**



# **RECOMMENDED LUMINAIRE(S)**

# Kendo M Static White

Part Number: KM-(length)-72SO-27K-(finish)-(power feed info)

Power Supply: PDCU-D-96-24

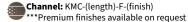
# Kendo M Warm Dim

Part Number: KM-(length)-WD68SO-19K-27K-F-FC-(finish)-(power feed info) Power Supply: PDC-96-24

## Kendo M Wet (Exterior)

Part Number: KMW-(length)-72SO-27K-F-FC-(finish)-(power feed info) Power Supply: PDCU-W-96-24

# TAPE & CHANNEL (For Field Assembly)



Static White: LL42-HO-27K-Power Supply: PDCU-D-96-24

Warm Dim: LLWD68-19K-27K-(power feed info)-(length) Power Supply: PDC-96-24

Static White Wet: LL42WET-T-VHO-27K-(power feed info)-(length) Power Supply: PDCU-W-96-24

### NOTES

1) 24K, 27K, 30K, 35K color temperatures recommended for High End Residential.

2) Additional lumen packages are available. Refer to specification sheets.

3) Silver, Black, White, Bronze finishes are standard; New premium finishes available, contact factory for more information.

• Title 24 / JA8

• 90+ CRI

· Dot Free w/ Frosted Lens

• 5-Year Warranty • 24 VDC Class 2







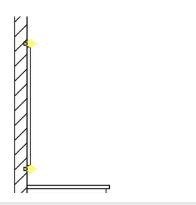
# **VANITY MASTER BATH DESIGN GUIDE**



# **RECESSED MUD-IN**

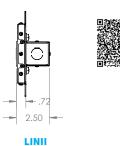
# DETAIL

Sleek and Modern **Direct Illumination** 



# **SELECT LUMINAIRE SPECIFICATIONS**

Refer to Specification Sheet for More Information.





#### RENDER

SECTION



# **RECOMMENDED LUMINAIRE(S)**




Part Number: LIN-(length)-72VHO-27K-F-GDS-(power feed info) Power Supply: PDCU-D-96-24



Part Number: LIN-(length)-F-GDS-LN-RN-(power feed info) Power Supply: Refer to Spec Sheet

TAPE & CHANNEL (For Field Assembly)

LED Tape: N/A Extrusion: N/A Power Supply: N/A



### NOTES

1) 24K, 27K, 30K, 35K color temperatures recommended for High End Residential.

2) Additional lumen packages are available. Refer to specification sheets.

3) Silver, Black, White, Bronze finishes are standard; New premium finishes available, contact factory for more information.

• Title 24 / JA8

• Dot Free w/ Frosted Lens

• 5-Year Warranty


• 24 VDC Class 2 • 90+ CRI











# **TOE-KICKS**

Toe-kicks are the ultimate modern accent. Consider adding toe-kicks to bathrooms for a tasteful touch of flair in contemporary residences. Need something a little softer? Choose indirect toe-kicks — they even prevent glare on glossy bathroom floors and work perfectly for curved millwork pieces. For exterior water features or hardscapes, consider a grazing toe-kick to provide far-reaching low-level illumination without ruining the night landscape with harsh overhead lighting.

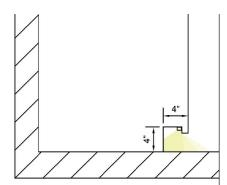
# TOE-KICK MASTER BATH DESIGN GUIDE

# **III**luminii hōm

# **DIRECT**

#### **DETAIL** SECTION

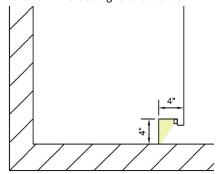
Bright and Direct. Traditional accent to provide low-level illumination.



# **INDIRECT**

#### **DETAIL SECTION**

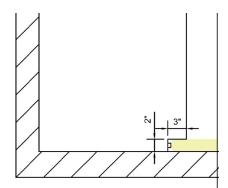
Soft and Indirect. Best for glossy floors to avoid unwanted reflection or for a curved millwork where straight runs are not



# **GRAZE**

#### **DETAIL SECTION**

Dynamic and direct. For a modern and dramatic look.



#### RENDER



#### RENDER



#### RENDER



Part Number: KS-(length)-72SO-27K-F-FC-SA-(power

Part Number: KS-(length)-WD68SO-19K-27K-F-FC-

Part Number: KSW-(length)-72HO-27K-F-FC-SA-

# **RECOMMENDED LUMINAIRE(S)**



# **Kendo S Static White**

Part Number: KS-(length)-72SO-27K-F-FC-SA-(power feed info)

Power Supply: PDCU-D-96-24



# Kendo S Warm Dim

Part Number: KS-(length)-WD68SO-19K-27K-F-FC-SA-(power feed info)



# Power Supply: PDC-96-24

Kendo S Wet (Exterior) Part Number: KSW-(length)-72HO-27K-F-FC-SA-(power feed info)

Power Supply: PDCU-W-96-24

### SA-(power feed info) Power Supply: PDC-96-24

feed info)

Part Number: KS-(length)-WD68SO-19K-27K-F-FC-

Part Number: KS-(length)-72SO-27K-F-FC-SA-(power

(power feed info)

**RECOMMENDED LUMINAIRE(S)** 

Power Supply: PDCU-D-96-24

**Kendo S Static White** 

Kendo S Warm Dim

# **Kendo S Wet (Exterior)**

Part Number: KSW-(length)-72HO-27K-F-FC-SA-

Power Supply: PDCU-W-96-24 TAPE & CHANNEL (For Field Assembly)

Channel: KMC-(length)-F-SA

Power Supply: PDCU-D-96-24

Power Supply: PDC-96-24

\*Premium finishes available on request

Static White: LL42HO-27K-(power feed info)-(length)

Warm Dim: LLWD68SO-19K-27K-(power feed info)-

Static White Wet: LL42WET-T-VHO-27K-(power feed

# Power Supply: PDCU-W-96-24 TAPE & CHANNEL (For Field Assembly)

**RECOMMENDED LUMINAIRE(S)** 

Power Supply: PDCU-D-96-24

**Kendo S Static White** 

Kendo S Warm Dim

SA-(power feed info)

(power feed info)

Power Supply: PDC-96-24

**Kendo S Wet (Exterior)** 

feed info)



# Channel: KMC-(length)-F-SA

\*Premium finishes available on request



Static White: LL42HO-27K-(power feed info)-(length) Power Supply: PDCU-D-96-24



Warm Dim: LLWD68SO-19K-27K-(power feed info)-(length)

Power Supply: PDC-96-24

Static White Wet: LL42WET-T-VHO-27K-(power feed info)-(length) Power Supply: PDCU-W-96-24









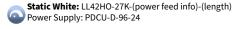


# TAPE & CHANNEL (For Field Assembly)



Channel: KMC-(length)-F-SA

\*Premium finishes available on request





Static White Wet: LL42WET-T-VHO-27K-(power feed info)-(length) Power Supply: PDCU-W-96-24

1) 24K, 27K, 30K, 35K color temperatures recommended for High End Residential. 2) Additional lumen packages are available. Refer to specification sheets.

3) Silver, Black, White, Bronze finishes are standard; New premium finishes available,



contact factory for more information



# info)-(length) Power Supply: PDCU-W-96-24


(length)

- 0.56" -**KENDO S** 

- Dot Free w/ Frosted Lens
- 5-Year Warranty • 24 VDC Class 2
- 90+ CRI

• Title 24 / IA8





# **SHOWER + BATH ACCENTS**

Design spa-like bathrooms your clients will look forward to enjoying time and time again. Supplement vanity lighting and enhance self-care routines with dynamic accents, or eliminate downlights all together for a modern approach by using recessed linear lighting.

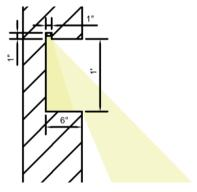


# **WET LOCATION WALL SHELF**

## **DETAIL**

## SECTION

Consider adding a built-in wall shelf with accent lighting. Luminii has wet location LEDs for any application.



## **SELECT LUMINAIRE SPECIFICATIONS**

Refer to Specification Sheet for More Information.





## RENDER



#### **RECOMMENDED LUMINAIRE(S)**

# **Kendo M Static White**

Part Number: KM-(length)-72SO-27K-F-(power feed info) Power Supply: PDCU-D-96-24

### Kendo M Warm Dim

Part Number: KSW-(length)-WD68SO-19K-27K-F-(power feed info)-SA Power Supply: PDC-96-24

# Kendo M Wet (Exterior)

Part Number: KSW-(length)-72HO-27K-F-FC-SA-(power feed info) Power Supply: PDCU-W-96-24

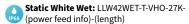
# TAPE & CHANNEL (For Field Assembly)





Warm Dim: LLWD68SO-19K-27K-(power feed info)-(length)

Power Supply: PDC-96-24



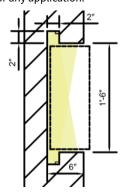
Note: Wet is recommended for shower applications.

# **WET LOCATION WALL POCKET WITH SHELVES**

# **DETAIL**

# SECTION

Consider adding a built-in wall pocket accent lighting. Luminii has wet location LEDs for any application.



### **SELECT LUMINAIRE SPECIFICATIONS**

Refer to Specification Sheet for More Information





# RENDER



# **RECOMMENDED LUMINAIRE(S)**

# **Kendo M Static White**

Part Number: KM-(length)-72SO-27K-F-(power feed info)

Power Supply: PDCU-D-96-24

# Kendo M Warm Dim

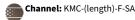
Part Number: KMW-(length)-WD68SO-19K-27K-F-(power feed info)-SA Power Supply: PDC-96-24

## Kendo M Wet (Exterior)

Part Number: KSW-(length)-72HO-27K-F-FC-SA-(power feed info)

Power Supply: PDCU-W-96-24

# TAPE & CHANNEL (For Field Assembly)



Static White: LL42-HO-27K-Power Supply: PDCU-D-96-24

Warm Dim: LLWD68SO-19K-27K-(power feed info)-(length) Power Supply: PDC-96-24

Static White Wet: LL42WET-T-VHO-27K-(power feed info)-(length) Power Supply: PDCU-W-96-24

Note: Wet is recommended for shower applications.

### NOTES

1) 24K, 27K, 30K, 35K color temperatures recommended for High End Residential.

2) Additional lumen packages are available. Refer to specification sheets.

3) Silver, Black, White, Bronze finishes are standard; New premium finishes available, contact factory for more information.

• Title 24 / JA8

· Dot Free w/ Frosted Lens • 5-Year Warranty

• 24 VDC Class 2 • 90+ CRI









# **RECESSED LINEAR MUD-IN (SHOWER)**

## **DETAIL**

Eliminate downlights with linear general illumination for a sleek modern look. Wall, Ceiling and Corners available.

# **SELECT LUMINAIRE SPECIFICATIONS**

Refer to Specification Sheet for More Information.





# RENDER



# **RECOMMENDED LUMINAIRE(S)**

Part Number: LIN-(length)72HO-27K-F-GDS-(power feed info) Power Supply: PDCU-D-96-24

### LINII (FLAT CORNER)

Part Number: LIN-FC-72HO-27K-F-GDS-(power feed info)

Power Supply: Refer to Spec Sheet

## TAPE & CHANNEL (For Field Assembly)

LED Tape: N/A Extrusion: N/A Power Supply: N/A



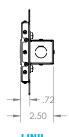
# **RECESSED LINEAR MUD-IN (BATH)**

# **DETAIL**

Eliminate downlights with linear general illumination for a sleek modern look. Wall, Ceiling and Corners available.

# **SELECT LUMINAIRE SPECIFICATIONS**

Refer to Specification Sheet for More Information.





LINII

# RENDER



# **RECOMMENDED LUMINAIRE(S)**

Part Number: LIN-(length)72HO-27K-F-GDS-(power feed info) Power Supply: PDCU-D-96-24

# LINII (INSIDE CORNER)

Part Number: LIN-IC-72HO-27K-F-GDS-(power feed info)

Power Supply: Refer to Spec Sheet

# TAPE & CHANNEL (For Field Assembly)

LED Tape: N/A Extrusion: N/A Power Supply: N/A



### NOTES

- 1) 24K, 27K, 30K, 35K color temperatures recommended for High End Residential.
- 2) Additional lumen packages are available. Refer to specification sheets.
- 3) Silver, Black, White, Bronze finishes are standard; New premium finishes available, contact factory for more information.
- Title 24 / JA8
- · Dot Free w/ Frosted Lens
- 5-Year Warranty • 24 VDC Class 2
- 90+ CRI







# **SHOWER + BATH ACCENTS MASTER BATH DESIGN GUIDE**



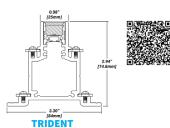
# **INGRADE LINEAR**

## **DETAIL**

Modern accent perfect for highlighting natural brick or stone finishes. Supplementary downlighting recommended. Conside Stenos or Rain downlights.

## **SELECT LUMINAIRE SPECIFICATIONS**

Refer to Specification Sheet for More Information.



## RENDER



# **RECOMMENDED LUMINAIRE(S)**

TRIDENT


Part Number: 455-407-FH-MO-27-(finish)-BXX-

(length)

Power Supply: PDCU-D-96-24

## TAPE & CHANNEL (For Field Assembly)

LED Tape: N/A Extrusion: N/A Power Supply: N/A



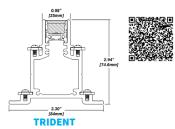
# **INGRADE LINEAR**

# **DETAIL**

Modern accent perfect for accent natural brick or stone finishes. Supplementary downlighting recommended.

## **SELECT LUMINAIRE SPECIFICATIONS**

Refer to Specification Sheet for More Information.



# RENDER



# **RECOMMENDED LUMINAIRE(S)**

TRIDENT

Part Number: 455-407-FH-MO-27-(finish)-BXX-

(length)

Power Supply: PDCU-D-96-24

## TAPE & CHANNEL (For Field Assembly)

LED Tape: N/A Extrusion: N/A Power Supply: N/A



### NOTES

- 1) 24K, 27K, 30K, 35K color temperatures recommended for High End Residential.
- 2) Additional lumen packages are available. Refer to specification sheets.
- 3) Silver, Black, White, Bronze finishes are standard; New premium finishes available, contact factory for more information.
- Title 24 / JA8
- Dot Free w/ Frosted Lens
- 5-Year Warranty • 24 VDC Class 2
- 90+ CRI











Luminii part numbers and specifications are subject to change at any time.

Please refer to specification sheets on Luminii.com for the most up to date information or contact your local sales representative for more details.

 $Luminii\ Design\ Guides\ are\ intended\ to\ provide\ inspiration;\ please\ consult\ with\ your\ design\ professional,\ contractor,\ or\ electrician\ prior\ to\ purchase.$ 

Have additional questions? Luminii is here to help.

Contact us anytime and we will help guide you to find the perfect products for any application.