## NARROW

4.5 (0.17)



Cutout Ø57 / (Ø2.24)

Ø46 / (Ø1.81 ) -

Ø73 / (Ø2.87 )

Ø90 / (Ø3.54 )

mm (inches)

47

(1.85)

## TECHNICAL DESCRIPTION

Minimo Tilt Trimless is a Constant Current single source LED recessed spotlight that is machined from aerospace grade aluminium 6063-T6 and comes as standard in white, black and brushed aluminium. It has three site-changeable optics for flexible beam distribution and is adjustable with a 25° tilt without breaking the ceiling line. The narrow beam in our 2.24W 180lm module has a peak intensity of 1566cd.

## MECHANICAL & ELECTRICAL

CATEGORY IP20 WATTAGE 2.24W

MATERIAL Machined AL 6063-T6 | Machined Brass FORWARD VOLTAGE 3.2V

PAN 360° DRIVE CURRENT 700mA

TILT 25° SUPPLY TYPE Constant Current

LOCKABLE N/A DRIVER LOCATION Remote

WEIGHT 124g | 0.27lb DIMMING DALI | 0-10V | 1-10V

#### MOUNTING

MOUNTING Recessed CUTOUT Ø57mm (2.24")

CEILING THICKNESS 5-25mm (0.20-0.98") MIN CEILING VOID 20mm (0.79") clearance above

#### **FINISHES**

FINISHES Brushed Aluminium | Black RAL9005 | White RAL9010

\*Premium & custom finishes are built & finished to order. These are subject to an extended lead time & MOQ.

## **OPTICAL & STANDARDS**

NOMINAL LUMENS 180lm

DELIVERED LUMENS 164lm

CRI 95 TYP

COLOUR TEMPERATURE 2700K | 3000K

TM-30 RF: 93 RG: 99

ACCESSORY HOLDER N/A

WARRANTY 5 Years

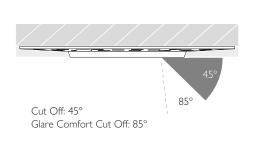
ACCESSORIES N/A STANDARDS

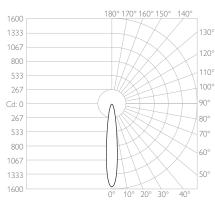






Photometry shown is for 3000K module. Please enquire for other CCT photometry. L90 50,000 hours.







#### LUMINAIRE FINISH

White 9010	Black 9005	Brushed Aluminium	Rubbed Bronze*	Polished Brass*	Brushed Brass*
RCT-621-WH-XX9512	RCT-621-BK-XX9512	RCT-621-AL-XX9512	RCT-621-RB-XX9512		

\*All premium & custom finishes are built & finished to order. These are subject to an extended lead time & MOQ

For 3000K Substitute XX with 30 - For 2700K Substitute XX with 27



SALES@PRECISIONLIGHTING.CO.UK
PRECISIONLIGHTING.CO.UK

42 RIVERSIDE ROAD LONDON SW17 0BA

#### MEDIUM

4.5 (0.17)



Cutout Ø57 / (Ø2.24)

Ø46 / (Ø1.81 ) -

Ø73 / (Ø2.87 )

Ø90 / (Ø3.54 )

mm (inches)

47

(1.85)

## TECHNICAL DESCRIPTION

Minimo Tilt Trimless is a Constant Current single source LED recessed spotlight that is machined from aerospace grade aluminium 6063-T6 and comes as standard in white, black and brushed aluminium. It has three site-changeable optics for flexible beam distribution and is adjustable with a 25° tilt without breaking the ceiling line. The medium beam in our 2,24W 180Im module has a peak intensity of 470cd.

## MECHANICAL & ELECTRICAL

CATEGORY IP20 WATTAGE 2.24W

MATERIAL Machined AL 6063-T6 | Machined Brass FORWARD VOLTAGE 3.2V

PAN 360° DRIVE CURRENT 700mA

TILT 25° SUPPLY TYPE Constant Current

LOCKABLE N/A DRIVER LOCATION Remote

WEIGHT 124g | 0.27lb DIMMING DALI | 0-10V | 1-10V

#### MOUNTING

MOUNTING Recessed CUTOUT Ø57mm (2.24")

CEILING THICKNESS 5-25mm (0.20-0.98") MIN CEILING VOID 20mm (0.79") clearance above

#### **FINISHES**

FINISHES Brushed Aluminium | Black RAL9005 | White RAL9010

\*Premium & custom finishes are built & finished to order. These are subject to an extended lead time & MOQ.

## **OPTICAL & STANDARDS**

NOMINAL LUMENS 180lm

DELIVERED LUMENS 150lm

COLOUR TEMPERATURE 2700K | 3000K

ACCESSORY HOLDER N/A

BEAM ANGLE 30°

CRI 95 TYP

TM-30 RF: 93 RG: 99

WARRANTY 5 Years

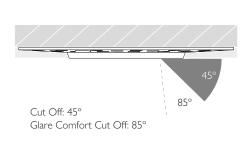
ACCESSORIES N/A STANDARDS

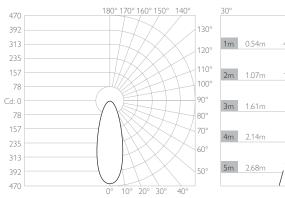


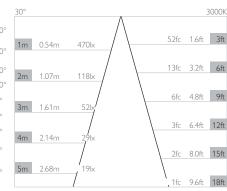




Photometry shown is for 3000K module. Please enquire for other CCT photometry. L90 50,000 hours.







#### LUMINAIRE FINISH

White 9010	Black 9005	Brushed Aluminium	Rubbed Bronze*	Polished Brass*	Brushed Brass*
RCT-621-WH-XX9530	RCT-621-BK-XX9530	RCT-621-AL-XX9530	RCT-621-RB-XX9530		

\*All premium & custom finishes are built & finished to order. These are subject to an extended lead time & MOQ

For 3000K Substitute XX with 30 - For 2700K Substitute XX with 27



SALES@PRECISIONLIGHTING.CO.UK
PRECISIONLIGHTING.CO.UK

42 RIVERSIDE ROAD LONDON SW17 0BA

t. +44 (0)20 8947 6616

## FLOOD

4.5 (0.17)



Cutout Ø57 / (Ø2.24)

Ø46 / (Ø1.81 ) -

Ø73 / (Ø2.87 )

Ø90 / (Ø3.54 )

mm (inches)

47

(1.85)

## TECHNICAL DESCRIPTION

Minimo Tilt Trimless is a Constant Current single source LED recessed spotlight that is machined from aerospace grade aluminium 6063-T6 and comes as standard in white, black and brushed aluminium. It has three site-changeable optics for flexible beam distribution and is adjustable with a 25° tilt without breaking the ceiling line. The flood beam in our 2.24W 180Im module has a peak intensity of 163cd.

## MECHANICAL & ELECTRICAL

CATEGORY IP20 WATTAGE 2.24W

MATERIAL Machined AL 6063-T6 | Machined Brass FORWARD VOLTAGE 3.2V

PAN 360° DRIVE CURRENT 700mA

TILT 25° SUPPLY TYPE Constant Current

LOCKABLE N/A DRIVER LOCATION Remote

WEIGHT 124g | 0.27lb DIMMING DALI | 0-10V | 1-10V

#### MOUNTING

MOUNTING Recessed CUTOUT Ø57mm (2.24")

CEILING THICKNESS 5-25mm (0.20-0.98") MIN CEILING VOID 20mm (0.79") clearance above

#### **FINISHES**

FINISHES Brushed Aluminium | Black RAL9005 | White RAL9010

\*Premium & custom finishes are built & finished to order. These are subject to an extended lead time & MOQ.

## **OPTICAL & STANDARDS**

NOMINAL LUMENS 180lmBEAM ANGLE 60°DELIVERED LUMENS 163lmCRI 95 TYPCOLOUR TEMPERATURE 2700K | 3000KTM-30 RF: 93 RG: 99

ACCESSORY HOLDER N/A WARRANTY 5 Years

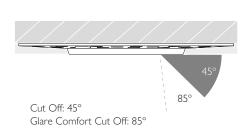
ACCESSORIES N/A STANDARDS

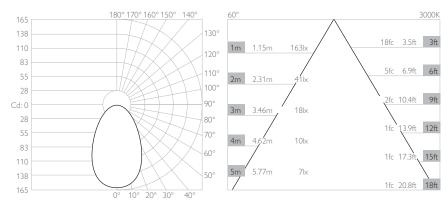












#### LUMINAIRE FINISH

White 9010	Black 9005	Brushed Aluminium	Rubbed Bronze*	Polished Brass*	Brushed Brass*
RCT-621-WH-XX9560	RCT-621-BK-XX9560	RCT-621-AL-XX9560	RCT-621-RB-XX9560		

\*All premium & custom finishes are built & finished to order. These are subject to an extended lead time & MOQ

For 3000K Substitute XX with 30 - For 2700K Substitute XX with 27



SALES@PRECISIONLIGHTING.CO.UK

42 RIVERSIDE ROAD LONDON SW17 0BA

#### DRIVER COMPATIBILITY

## 20W | DIMMING: DALI OR 0-10V

NO. OF LIGHTS PER DRIVER 1 to 8 in series

MIN DIM LEVEL 0.1% **VOLTAGE REGION** 230V FOR NORTH AMERICA No

SUPPLY TYPE Constant Current

WATTAGE 20W

**DRIVER LOCATION** Remote MANUFACTURER Eldoled

DALI CODE PSCC-20-700-D-EL 0-10V CODE PSCC-20-700-A-EL



**LENGTH** 160mm (6.30") **WIDTH** 41mm (1.63") **HEIGHT** 30mm (1.18")





#### 30W | DIMMING: DALI OR 0-10V

NO. OF LIGHTS PER DRIVER 1 to 12 in series

MIN DIM LEVEL 0.1% **VOLTAGE REGION** 120V FOR NORTH AMERICA Yes WATTAGE 30W

SUPPLY TYPE Constant Current **DRIVER LOCATION** Remote MANUFACTURER Eldoled

CODE USCC-30-700-D-EL-ENC DALI 0-10V CODE USCC-30-700-A-EL-ENC



**LENGTH** 348mm (13.7") **WIDTH** 65mm (2.6") **HEIGHT** 47mm (1.9")

# 12W | DIMMING: PHASE

NO. OF LIGHTS PER DRIVER 2 to 5 in series

MIN DIM LEVEL 1% **VOLTAGE REGION** 120V FOR NORTH AMERICA Yes WATTAGE 12W

**SUPPLY TYPE** Constant Current **DRIVER LOCATION** Remote MANUFACTURER Hatch

PHASE CODE USCC-12-700-P-HT-ENC



**LENGTH** 247mm (9.7") HEIGHT 47mm (1.9") WIDTH 65mm (2.6")

