Linear Illumination System





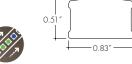
Features

- 24VDC Class 2 fixtures made to order up to 144". Fixtures can be linked up to 30' depending on output
- Suitable for undercabinet, millwork, surface mount, direct view, cove, and accent light applications
- Approved for closet/storage space installation per NEC 410.16(A) (3) and 410.16(C)(5)
- Class two listed for damp locations.
- Dot free even illumination with frosted lens
- Proprietary strong bond solder method handles up to 50 lbs of pull force on wire leads and connectors.
- Warm Dim follows the incandescent dimming curve and is compatible with MLV, ELV, and Incandescent dimmers.
- Dynamic White allows individual control of CCT and output
- RGB options offer balanced output across the color gamut and a true white with RGBW
- 5 year warranty









Finish Options (see page 2 for additional information)

Silver Anodized Black

Bronze

White Matte Black

Warm Nickel

Aged Brass Polished Gold

Chrome





Technical Information

TYPE	Warm Dim	Dynam	ic White	RG	BW	RGB Pixel			kel	
OUTPUT OPTIONS	WD68SO (19K-27K)	DW60X2HO (27K-65K)	DW60X2VHO (27K-65K)	RGBW36SO RGBW36HC		RGB42SO	RGB42HO	RGBWX18SO	RGBX18SO	
Lumens Output (all channels full on) (with a Clear Lens)	274 lm/ft	535 lm/ft	677 lm/ft	167 lm/ft	276 lm/ft	165 lm/ft	243 lm/ft	202 lm/ft	133 lm/ft	
Average Power Consumption (for a 4' section)	5.4 W/ft	7.3 W/ft	9.4 W/ft	4 W/ft	7.6 W/ft	4.5 W/ft	8.3 W/ft	5.7 W/ft	4.5 W/ft	
Efficacy	51 lm/W	73 lm/W	72 lm/W	42 lm/W	36 lm/W	37 lm/W	29 lm/W	35 lm/W	30 lm/W	
Max Run Length (in series)	20 ft	26 ft	13 ft	26 ft	13 ft	28 ft	13 ft	20 ft	30 ft	
Max Ambient Temperature*	50°C [122°F]	50°C [122°F]	40°C [111°F]	50°C [122°F]	45°C [118°F]	50°C [122°F]	45°C [113°F]	50°C [122°F]	
Control/Dimming Protocol	MLV, ELV, Inc.	0-10	V, DMX		D <i>h</i>	ΛX		SPI Protocol SPI Protocol UCS 2904 UCS 2904		

^{*}Max Ambient Temperature to maintain L70 of 50k+ hours. Exceeding Max Ambient Temperature may result in decreased life/output. Consult Technical Support for specific inquiries

,	Warm [Dim (W	D68)	
		TM	-30	
ССТ	CRI	R_{f}	R_g	R9
1900K	96	92	96	94
2700K	96	93	106	95

Ordering Code

Dyn	amic W	hite (D	W60X2	2)
		TM	-30	
ССТ	CRI	R_{f}	R_g	R9
1900K	97	94	98	95
2700K	98	96	101	91
2900K	98	96	102	94
3500K	97	94	105	97
4400K	97	91	101	97
6500K	92	88	97	64

RGBW (3000K)												
TM-30												
CRI	R_{f}	R_g	R9									
95	93	106	84									
93	91	99	64									
	CRI 95	7M CRI R _f 95 93	CRI Rf Rg 95 93 106									

DW60X2									
CCT	Multiplier								
27K - 65K	1.00								
19K - 35K	0.78								

Color RGB/RGBW											
Color	RGB/RGBW										
Red	620nm										

Green

Blue

525nm

467nm

MODEL	LENGTH1	OUTPUT	ССТ	LENS ²	MOUNTING	FINISH ³	POSITION TYPE	POWER FEED
-		-	_	-	-	-	-	-
KXL-Kendo XL	12"-120" 5" increments	WD68SO-Standard	19K27K - 1900K - 2700K	C-Clear Lens HF-Half-Frosted F-Frosted	FC-Fixed Clip A-Adjustable Hinge Mounting	SA-Silver Anodized BK-Black BZ-Bronze	E-End B-Back S-Side	1-72" wire leads 1X2-72" wire leads at both ends 2-72" wire leads at one end
	12"-144" 2" increments	DW60X2HO-High DW60X2VHO-Very High	19K35K - 1900K - 3500K 27K65K - 2700K - 6500K	1 Hosied	FC45-Fixed Clip, 45° MAG-Magnetic	WH-White MBK-Matte Black WN-Warm Nickel	3-Side	and Quick Connect at other 3-Single Quick Connect 4-Dual Quick Connect
	12"-144" 2" increments	RGBW36SO - Standard RGBW36HO - High RGB42SO - Standard RGB42HO - High	CLR-Color			AB-Aged Brass PG-Polished Gold ⁴ CH-Chrome ⁴		
	12"-144" 4" increments	RGBWX18SO-Standard RGBX18SO-Standard	PXSPI - Smart Pixel Control					

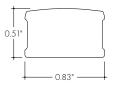
Custom lengths and increments are available, please consult Inside Sales with specific request.

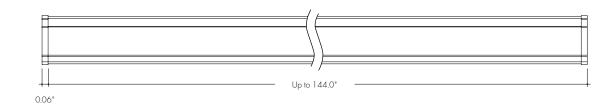
Warm Dim and Dynamic White options can be used to comply with Title 24 JA8 at max brightness depending on Lens selection, see multiplier charts to calculate specific efficacy.

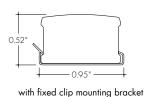
³ - Non SA finishes may have extended lead times. Custom RAIs are available, please consult Inside Sales with specific request 4 - Polished Gold finishes have a maximum fixture length of 48° , and Chrome finishes have a maximum fixture length of 72° .

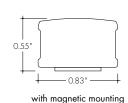


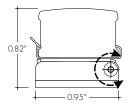
Product Dimensions

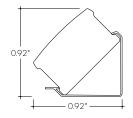













with adjustable hinge mounting bracket

with fixed clip 45° mounting bracket

Finish Options

- Finish options are available in a wide variety, allowing for complete customization of style and aesthetic.
- Non Silver Anodized finishes may have extended lead times.
- Polished Gold finishes have a maximum fixture length of 48", and Chrome finishes have a maximum fixture length of 72".
- Custom RALs are available, please consult Inside Sales with specific request.





Powerfeeds and Connectors

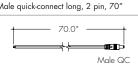






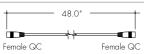


LMC-70 Male quick-connect long, 2 pin, 70"



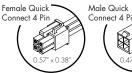
EC-48

Female/Female Extension Cable, 2 pin, 48"



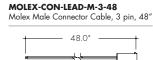


For use with Dynamic White (DW68), RGB Pixel (RGBX18) and RGBW Pixel (RGBWX18):





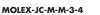




Male QC

MOLEX-JC-F-M-3-48 Female/Male Jumper Cable, 3 pin, 48"





Male QC

Female to Male Adapter, 3 pin, 4"

Male QC

Male QC

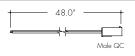
For use with RGB (RGB42):





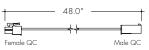


MOLEX-CON-LEAD-M-4-48 Molex Male Connector Cable, 4 pin, 48"



MOLEX-JC-F-M-4-48

Female/Male Jumper Cable, 4 pin, 48"



MOLEX-JC-M-M-4-4

Male QC

Female to Male Adapter, 4 pin, 4"



For use with RGBW (RGBW36):





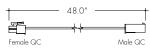


MOLEX-CON-LEAD-M-5-48 Molex Male Connector Cable, 5 pin, 48"



MOLEX-JC-F-M-5-48

Female/Male Jumper Cable, 5 pin, 48"



MOLEX-JC-M-M-5-4

Female to Male Adapter, 5 pin, 4"



Powerfeeds Position/Type

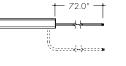
















72" wire leads at both end









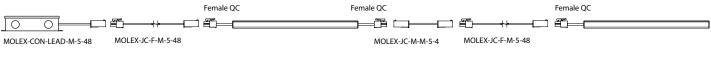


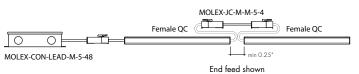




Side and Back feeds shown as dashed lines All wires are 18 AWG unless otherwise specified

Sample Layout









Lens Option / Light Transmission

		Lens/Accessory	
Output Options	Clear Lens	Half-Frosted Lens	Frosted Lens
WD68SO - 27K	CD	CD	ND
WD68SO - 19K	CD	CD	ND
DW60X2HO (All On)	CD	SD	ND
DW60X2HO (1-Channel)	CD	CD	SD
DW60X2VHO (All On)	CD	SD	ND
DW60X2VHO (1-Channel)	CD	CD	SD
RGBW36SO	CD	CD	ND
RGBW36HO	CD	CD	ND
RGB42SO	CD	CD	ND
RGB42HO	CD	CD	ND
RGBWX18SO	CD	CD	SD
RGBX18SO	CD	CD	SD
Transmission Percentage	100%	84%	62%

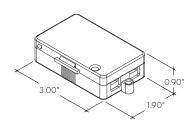


CD SD ND
CD - Clear Dotting
SD - Slight Dotting
ND - No Dotting

Accessory Options

LVSP-4T-BK

Low Voltage, 4 Terminal Splice Box, Black





Tested at Full Power with PDC Series power supplies.

*For Back Feed add 4/16" (1/4") to Actual Length. Standard Nominal Lengths offered provide minimal shadowing. For alternate lengths, please consult Inside Sales with specific request.

Warm Dim (WD68)

Nominal Length (in)	Side and End Feed Actual Length*	Watts	Nominal Length (in)	Side and End Feed Actual Length*	Watts	Nominal Length (in)	Side and End Feed Actual Length*	Watts SO	Nominal Length (in)	Side and End Feed Actual Length*	Watts
12	10 11/16	4.6	47	_	_	82	_	_	117	116 8/16	47.5
13	-	-	48	47 10/16	21.0	83	82 1/16	34.8	118	-	_
14	13 3/16	5.8	49	-	_	84	-	_	119	119	48.3
15	_	_	50	-	_	85	84 9/16	35.7	120	-	_
16	15 10/16	6.9	51	50 1/16	22.0	86	_	-	121	-	_
17	_	-	52	_	_	87	87	36.7	122	121 7/16	49.1
18	_	_	53	52 9/16	23.0	88	_	-	123	-	_
19	18 2/16	8.0	54	-	_	89	_	_	124	123 15/16	49.9
20	_	-	55	-	_	90	89 7/16	37.6	125	-	_
21	20 9/16	9.1	56	55	24.1	91	_	-	126	-	_
22	_	_	57	-	_	92	91 15/16	38.6	127	126 6/16	50.6
23	_	_	58	57 8/16	25.1	93	_	-	128	-	_
24	23	10.2	59	-	_	94	_	-	129	128 13/16	51.5
25	_	_	60	59 15/16	26.1	95	94 6/16	39.6	130	-	_
26	25 8/16	11.3	61	-	_	96	_	-	131	-	_
27	_	_	62	-	_	97	96 13/16	40.5	132	131 5/16	52.5
28	27 15/16	12.3	63	62 6/16	27.1	98	_	_	133	-	_
29	_	_	64	-	_	99	_	-	134	133 12/16	53.3
30	_	_	65	64 14/16	28.0	100	99 5/16	41.4	135	_	_
31	30 6/16	13.4	66	_	_	101	_	-	136	_	_
32	_	_	67	-	_	102	101 12/16	42.2	137	136 3/16	54.2
33	32 14/16	14.5	68	67 5/16	29.0	103	_	_	138	-	_
34	_	_	69	-	_	104	_	-	139	138 11/16	54.8
35	_	_	70	69 12/16	30.0	105	104 4/16	43.0	140	_	_
36	35 5/16	15.6	71	-	_	106	_	-	141	-	_
37	_	-	72	_	_	107	106 11/16	43.9	142	141 2/16	55.4
38	37 13/16	16.7	73	72 4/16	30.9	108	_	-	143	_	_
39	_	-	74	-	_	109	_	-	144	143 9/16	56.2
40	_	-	75	74 11/16	32.0	110	109 2/16	44.8	_		
41	40 4/16	17.8	76	-	_	111	_	_	_		
42	_	-	77	-	_	112	111 10/16	45.8	-		
43	42 11/16	18.9	78	77 2/16	33.1	113	_	_			
44	-	_	79	_	_	114	_	_	_		
45	-	_	80	79 10/16	33.9	115	114 1/16	46.6	_		
46	45 3/16	20.0	81	-	_	116	-	-			



Tested at Full Power with PDC Series power supplies.

Standard Nominal Lengths offered provide minimal shadowing. For alternate lengths, please consult Inside Sales with specific request.

Dynamic White (DW60X2)

Nominal	Back, End,	w	'atts	Nominal	Back, End,	W	'atts	Nominal	Back, End,	W	atts	Nominal	Back, End,	W	atts
Length (in)	and Side Feed Actual Length	НО	VHO	Length (in)	and Side Feed Actual Length	НО	VHO	Length (in)	and Side Feed Actual Length	НО	VHO	Length (in)	and Side Feed Actual Length	НО	VHO
12	10 11/16	7.7	10.4	47	-	_	-	82	81	43.6	58.6	117	116 3/16	58.6	77.4
13	12 2/16	7.7	10.4	48	47 4/16	25.5	36.7	83	82 7/16	44.5	59.7	118	117 9/16	59.6	78.5
14	13 8/16	8.4	11.2	49	48 11/16	26.6	38.1	84	83 13/16	44.9	60.2	119	119	60.1	<i>7</i> 9.1
15	14 15/16	9.1	12.1	50	_	_	_	85	_	_	-	120	_	_	_
16	-	_	_	51	50 1/16	27.1	38.8	86	85 4/16	45.4	60.8	121	120 6/16	61.1	80.3
17	16 5/16	9.8	12.9	52	51 8/16	28.2	40.2	87	86 10/16	46.2	61.9	122	121 13/16	61.5	80.8
18	17 12/16	11.1	14.6	53	52 14/16	28.7	40.9	88	_	_	_	123	_	_	-
19	_	_	_	54	_	_	_	89	88 1/16	46.6	62.5	124	123 3/16	61.8	81.3
20	19 2/16	11.8	15.4	55	54 5/16	29.2	41.6	90	89 7/16	47.3	63.7	125	124 10/16	62.4	82.2
21	20 9/16	13.1	17.1	56	55 11/16	30.3	42.9	91	90 14/16	47.7	64.3	126	_	_	_
22	21 15/16	13.8	18.0	57	_		_	92	_	_	-	127	126	62.8	82.7
23	-	_	_	58	57 2/16	30.8	43.6	93	92 4/16	48.1	64.9	128	127 7/16	63.4	83.7
24	23 6/16	14.5	18.8	59	58 8/16	31.8	45.0	94	93 11/16	48.9	66.0	129	128 13/16	63.8	84.2
25	24 12/16	15.8	20.5	60	59 15/16	32.4	45.7	95	_	_	-	130	_	_	_
26	_	_	_	61	_	_	_	96	95 1/16	49.2	66.6	131	130 4/16	64.1	84.7
27	26 3/16	16.2	21.3	62	61 5/16	32.9	46.4	97	96 8/16	50.0	67.8	132	131 10/16	64.8	85.7
28	27 9/16	16.9	22.8	63	62 12/16	34.0	47.8	98	97 14/16	50.4	68.3	133	_	_	_
29	29	17.2	23.6	64	-	_	_	99	_	_	_	134	133 1/16	65.1	86.2
30	-	_	_	65	64 2/16	34.6	48.4	100	99 5/16	50.9	68.7	135	134 7/16	65.5	86.7
31	30 6/16	17.9	25.2	66	65 9/16	35.8	49.7	101	100 11/16	51.7	69.6	136	135 14/16	65.7	87.0
32	31 13/16	18.3	26.0	67	66 15/16	36.4	50.4	102	_	_	-	137	_	_	_
33	-	_	_	68	_	_	_	103	102 2/16	52.2	70.1	138	137 4/16	65.8	87.2
34	33 3/16	18.6	26.8	69	68 6/16	37.0	51.0	104	103 8/16	53.0	71.0	139	138 11/16	66.2	87.8
35	34 10/16	19.3	28.3	70	69 12/16	38.1	52.4	105	104 15/16	53.5	71.5	140	_	_	_
36	_	_	_	71	_	_	_	106	_	_	-	141	140 1/16	66.4	88.0
37	36	19.7	29.1	72	71 3/16	38.7	53.0	107	106 5/16	53.9	71.9	142	141 8/16	66.8	88.6
38	37 7/16	20.6	30.6	73	72 9/16	39.9	54.3	108	107 12/16	54.7	72.9	143	142 14/16	66.9	88.8
39	38 13/16	21.1	31.2	74	74	40.3	54.9	109	_	_	-	144	_	_	_
40	-	_	_	75	-	-	-	110	109 2/16	55.2	73.3	_			
41	40 4/16	21.7	31.9	76	75 6/16	41.3	55.9	111	110 9/16	56.2	74.5	_			
42	41 10/16	22.8	33.3	77	76 13/16	41.7	56.5	112	111 15/16	56.7	75.1	_			
43	_	_	_	78	_	_	_	113	_	_	_	_			
44	43 1/16	23.3	34.0	79	78 3/16	42.2	57.0	114	113 6/16	57.2	75.6	_			
45	44 7/16	24.4	35.3	80	79 10/16	43.1	58.1	115	114 12/16	58.1	76.8	_			
46	45 14/16	25.0	36.0	81	_		_	116	_		_				



Tested at Full Power with PDC Series power supplies.

Standard Nominal Lengths offered provide minimal shadowing. For alternate lengths, please consult Inside Sales with specific request.

RGB/RGBW (RGB42/RGBW36)

	Back, End,		Watts Back, End, Watts		Back, End,		W	atts			Back, End,	Watts											
Nominal Length	and Side Feed Actual	RGB	W36	RGI	B42	Nominal Length	and Side Feed Actual	RGB	W36	RG	B42	Nominal Length	and Side Feed Actual	RGB	W36	RG	342	Nominal Length	and Side Feed Actual	RGB	W36	RG	B42
(in)	Length	so	НО	SO	НО	(in)	Length	so	НО	SO	НО	(in)	Length	so	НО	SO	НО	(in)	Length	so	НО	SO	НО
12	10 11/16	4.0	7.3	4.4	8.6	47	46 2/16	14.4	27.5	16.8	31.3	82	81 9/16	26.1	49.6	29.4	53.8	117	_	_	_	_	_
13	12 11/16	4.0	7.3	4.4	8.6	48	_	_	_	_	_	83	_	_	_	_	_	118	117	37.1	66.2	41.3	73.1
14	-	_	-	-	-	49	48 2/16	15.1	28.8	17.5	32.7	84	83 9/16	26.8	50.8	30.0	55.0	119	119	37.8	67.5	41.9	74.0
15	14 10/16	4.5	8.5	5.2	10.0	50	-	-	-	-	-	85	-	-	-	-	-	120	-	-	-	-	-
16	_	_	-	-	_	51	50 1/16	15.8	30.0	18.3	34.0	86	85 8/16	27.4	51.9	30.7	56.2	121	120 15/16	38.6	68.7	42.6	74.9
17	16 10/16	5.1	9.7	5.9	11.3	52	_	_	-	-	_	87	-	_	_	-	-	122	_	-	-	-	_
18	-	_	-	-	-	53	52 1/16	16.4	31.2	18.9	35.1	88	87 8/16	28.0	52.9	31.4	57.3	123	122 15/16	39.2	69.7	43.2	75.3
19	18 9/16	5.6	10.9	6.7	12.6	54	_	_	_	_	_	89	-	_	_	_	_	124	_	_	-	_	_
20	_	_	_	_	_	55	54	17.0	32.4	19.6	36.3	90	89 7/16	28.6	53.8	32.2	58.4	125	124 14/16	39.7	70.7	43.8	75.7
21	20 9/16	6.2	12.1	7.4	13.9	56	56	17.6	33.5	20.3	37.5	91	_	_	_	_	_	126	_	_	_	_	_
22	-	_	_	_	_	57	-	_	_	-	_	92	91 7/16	29.2	54.8	32.9	59.5	127	126 14/16	40.3	71.7	44.4	76.1
23	22 8/16	6.7	13.3	8.2	15.2	58	57 15/16	18.2	34.7	21.0	38.7	93	-	-	_	-	_	128	_	_	_	_	_
24	_	_	_	_	_	59	_	_	_	-	_	94	93 6/16	29.9	55.8	33.6	60.5	129	128 13/16	40.8	72.8	45.0	76.6
25	24 8/16	7.3	14.5	8.9	16.6	60	59 15/16	18.9	35.9	21.7	39.8	95	-	-	_	-	-	130	-	_	_	-	_
26	-	_	_	_	-	61	_	_	_	-	_	96	95 6/16	30.2	56.3	34.0	61.1	131	130 13/16	41.4	73.8	45.6	77.0
27	26 7/16	8.0	15.7	9.6	18.0	62	61 14/16	19.5	37.1	22.4	41.1	97	-	-	_	-	_	132	_	_	_	-	_
28	_	_	_	_	_	63	_	_	_	-	_	98	97 5/16	30.8	57.2	34.7	62.2	133	132 12/16	41.9	74.8	46.3	77.4
29	28 7/16	8.6	17.0	10.4	19.4	64	63 14/16	20.2	38.4	23.2	42.4	99	_	_	_	_	_	134	_	_	_	_	_
30	-	_	_	-	_	65	-	_	_	-	-	100	99 5/16	31.3	57.9	35.4	63.4	135	134 12/16	42.5	75.5	46.8	78.1
31	30 6/16	9.3	18.2	11.1	20.7	66	65 13/16	20.8	39.7	24.0	43.7	101	-	-	-	-	_	136	_	_	_	-	_
32	-	_	_	-	-	67	-	_	_	-	_	102	101 4/16	31.9	58.6	36.0	64.7	137	136 11/16	43.1	76.3	47.3	78.8
33	32 6/16	9.7	18.8	11.5	21.4	68	67 13/16	21.5	41.0	24.7	45.1	103	-	-	-	-	_	138	-	-	-	-	-
34	-	_	_	-	_	69	-	_	_	-	_	104	103 4/16	32.4	59.3	36.7	65.9	139	138 11/16	43.7	77.0	47.8	79.6
35	34 5/16	10.3	20.0	12.2	22.8	70	69 12/16	22.1	42.3	25.5	46.4	105	-	_	_	_	_	140	_	_	_	_	_
36	-	_	_	-	-	71	-	_	_	-	_	106	105 3/16	32.9	60.0	37.3	67.2	141	140 10/16	44.3	77.7	48.3	80.3
37	36 5/16	11.0	21.3	13.0	24.2	72	71 12/16	22.8	43.5	26.3	47.8	107	-	_	_	_	_	142	-	_	_	_	_
38	-	_	_	-	_	73	-	_	_	-	_	108	107 3/16	33.5	60.7	38.0	68.4	143	142 10/16	44.9	78.5	48.8	81.0
39	38 4/16	11.7	22.5	13.7	25.6	74	73 11/16	23.5	44.8	26.9	49.0	109	-	_	-	-	_	144	_	-	_	-	_
40	-	_	-	-	_	75	-	_	_	-	_	110	109 2/16	34.0	61.4	38.6	69.7						
41	40 4/16	12.4	23.8	14.5	27.0	76	75 11/16	24.1	46.0	27.6	50.2	111	_	-	_	_	_						
42	-	_	_	-	_	77	-	_	_	-	_	112	111 2/16	34.8	62.6	39.3	70.5						
43	42 3/16	13.1	25.0	15.2	28.5	78	77 10/16	24.8	47.2	28.2	51.4	113	-	-	-	-	_						
44	-	_	_	_	_	79	-	_	_	_	_	114	113 1/16	35.6	63.8	39.9	71.4						
45	44 3/16	13.8	26.3	16.0	29.9	80	79 10/16	25.4	48.4	28.8	52.6	115	-	_	_	_	_						
46	-	_	-	-	_	81	_	_	-	-	-	116	115 1/16	36.3	65.0	40.6	72.3						



Tested at Full Power with PDC Series power supplies.

Standard Nominal Lengths offered provide minimal shadowing. For alternate lengths, please consult Inside Sales with specific request.

PIXEL (RGBX18/RGBWX18)

	Back End		/atts			W	/atts			w	⁄atts			W	atts
Nominal Length (in)	Back, End, and Side Feed Actual	RGBX18	RGBWX18	Nominal Length	Back, End, and Side Feed Actual	RGBX18	RGBWX18	Nominal Length	Back, End, and Side Feed Actual	RGBX18	RGBWX18	Nominal Length	Back, End, and Side Feed Actual	RGBX18	RGBWX18
(in)	Length	SO	SO	(in)	Length	SO	SO	(in)	Length	SO	SO	(in)	Length	SO	SO
12	8 12/16	4.6	5.7	47	_	-	_	82	_	_	_	117	_	_	_
13	12 11/16	4.6	5.7	48	_	_	_	83	_	_	_	118	_	_	_
14	-	-	_	49	48 2/16	17.4	21.9	84	83 9/16	29.8	37.1	119	119	40.9	51.2
15	-	-	_	50	_	-	_	85	-	-	_	120	-	-	_
16	-	-	_	51	_	-	_	86	-	-	_	121	-	-	_
17	16 10/16	6.1	7.5	52	_	-	_	87	_	-	_	122	-	-	_
18	-	-	_	53	52 1/16	18.9	23.7	88	87 8/16	31.1	38.7	123	122 15/16	42.1	52.8
19	_	-	_	54	-	-	_	89	_	_	_	124	_	-	_
20	_	-	_	55	_	-	_	90	_	_	_	125	_	-	_
21	20 9/16	7.6	9.4	56	56	20.3	25.4	91	-	_	_	126	-	-	_
22	_	-	_	57	-	-	_	92	91 7/16	32.4	40.3	127	126 14/16	43.3	54.3
23	_	-	_	58	-	-	_	93	_	_	_	128	_	-	_
24	_	-	_	59	-	-	_	94	_	_	_	129	_	-	_
25	24 8/16	9.1	11.3	60	59 15/16	21.7	27.1	95	_	_	_	130	_	_	_
26	_	_	_	61	_	_	_	96	95 6/16	33.4	41.6	131	130 13/16	44.5	55.9
27	_	_	_	62	_	_	_	97	_	_	_	132	_	_	_
28	_	_	_	63	_	_	_	98	_	_	_	133	_	_	_
29	28 7/16	10.6	13.2	64	63 14/16	23.0	28.8	99	_	_	_	134	_	_	_
30	_	_	_	65	_	_	_	100	99 5/16	34.6	43.2	135	134 12/16	45.7	57.4
31	_	_	_	66	_	_	_	101	_	_	_	136	_	_	_
32	_	-	_	67	-	-	_	102	_	_	_	137	_	-	_
33	32 6/16	11.7	14.6	68	67 13/16	24.4	30.5	103	_	_	_	138	_	-	_
34	_	_	_	69	-	_	_	104	103 4/16	35.9	44.8	139	138 11/16	46.9	58.9
35	_	-	_	70	-	-	_	105	_	-	_	140	_	-	_
36	-	-	_	71	-	-	_	106	-	-	_	141	-	-	_
37	36 5/16	13.1	16.5	72	71 12/16	25.8	32.3	107	-	-	_	142	-	-	_
38	-	-	_	73	-	-	_	108	107 3/16	37.2	46.4	143	142 10/16	48.0	60.4
39	-	-	_	74	-	-	_	109	-	-	-	144	-	-	-
40	-	-	_	75	-	-	_	110	-	_	-				
41	40 4/16	14.6	18.3	76	75 11/16	27.1	33.9	111	_	_	_				
42	-	-	_	77	-	-	_	112	111 2/16	38.4	48.0	_			
43	-	-	_	78	-	-	_	113	-	-	-				
44	-	-	_	79	-	-	_	114	-	-	-				
45	44 3/16	16.0	20.1	80	79 10/16	28.4	35.5	115	_	_	_	_			
46	_	_	_	81	_	_	_	116	115 1/16	39.7	49.6	-			



Voltage Drop Calculator

The below chart assumes nominal voltage of 24 Volts and a Voltage Drop Allowance of 3% through the wire

Wattage [W]	Maximum Wire Length From Power Supply to Start of Run [ft]						
	12 AWG	14 AWG	16 AWG	18 AWG	20 AWG	22 AWG	24 AWG
5	1088.2	684.4	430.3	270.6	170.2	107.1	67.3
10	544.1	342.2	215.1	135.3	85.1	53.5	33.7
15	362.7	228.1	143.4	90.2	56.7	35.7	22.4
20	272.0	171.1	107.6	67.7	42.6	26.8	16.8
25	217.6	136.9	86.1	54.1	34.0	21.4	13.5
30	181.4	114.1	71.7	45.1	28.4	17.8	11.2
35	155.5	97.8	61.5	38.7	24.3	15.3	9.6
40	136.0	85.5	53.8	33.8	21.3	13.4	8.4
45	120.9	76.0	47.8	30.1	18.9	11.9	7.5
50	108.8	68.4	43.0	27.1	17.0	10.7	6.7
55	98.9	62.2	39.1	24.6	15.5	9.7	6.1
60	90.7	57.0	35.9	22.6	14.2	8.9	5.6
65	83.7	52.6	33.1	20.8	13.1	8.2	5.2
70	77.7	48.9	30.7	19.3	12.2	7.6	4.8
75	72.5	45.6	28.7	18.0	11.3	7.1	4.5
80	68.0	42.8	26.9	16.9	10.6	6.7	4.2
85	64.0	40.3	25.3	15.9	10.0	6.3	4.0
90	60.5	38.0	23.9	15.0	9.5	5.9	3.7
96	56.7	35.6	22.4	14.1	8.9	5.6	3.5



Power Supplies

See fixture and power supply instructions & spec sheet for wiring information. Dimming possible in select models - view Luminii website for list of compatible dimmers.

For use with Warm Dim, WD68

Triac, MLV, & ELV Compatible Dimmers

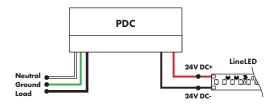


MODELS	96W
Length	8.25"
Width	4.10"
Depth	1.56"

MODELS

PS010TW

14 40'



For use with Dynamic White, DW68

0-10V Warm Dimming 0% Power Supply 120VAC - 277VAC


(for warm dimming of Dynamic White option)



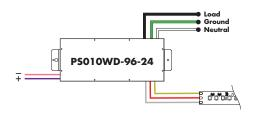
Requires a 0-10V controller to work properly

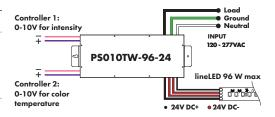


0-10V Tunable White 0% Dimming Power Supply 120VAC - 277VAC (for tunable white control of Dynamic White option)

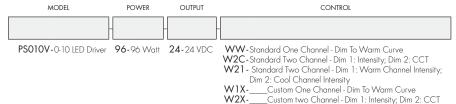


Width 2 60" Depth 5 20" Requires two 0-10V controllers to work properly

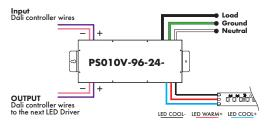




Customizable Dim to Warm or Variable White via 0 - 10V (for tunable white or warm dimming control of Dynamic option)

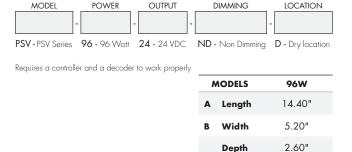


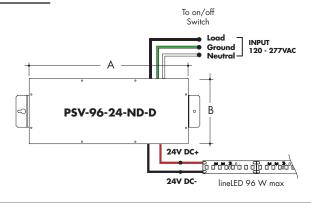
Requires a 0-10V controller to work properly



For use with RGB/RGBW/Pixel, RGB42/RGBW36/RGBX18/RGBWX18

Non-Dimming Power Supply 120VAC - 277VAC







Power Supplies

See fixture and power supply instructions & spec sheet for wiring information. Dimming possible in select models - view Luminii website for list of compatible dimmers.

For use with RGB/RGBW, RGB42/RGBW36 or with Dynamic White, DW68

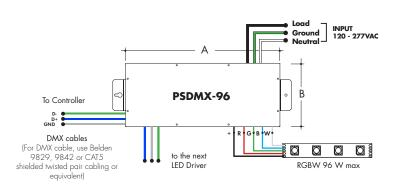
DMX 0% Dimming Power Supplies 120VAC - 277VAC

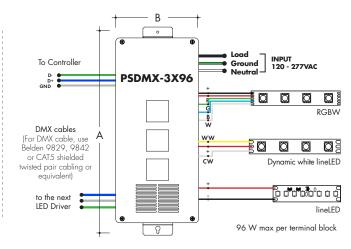


Features eldoLED's LINEARdrive configurable dimmable drivers.

DDMX-RGBW DMX Decoder not required when purchasing this power supply.

MODELS	96W	3X96	
A Length	14.40"	15.75"	
B Width	5.20"	6.62"	
Depth	2.60"	4.95"	



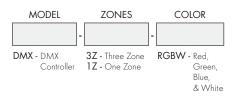


DMX-1Z-RGBW, DMX-3Z-RGBW

RGBW LED 1 or 3 Zone Controller



ORDERING CODE



DMX /Wireless RGB-W wall-mount controller controls DMX lighting fixtures, wireless control of RGB-W lighting fixture or use both simultaneously. Fits in any standard US switch box. Includes all the outputs in the back of the controller.

Control brightness levels with a single touch, personalize and memorize 3 different scenes, and even create 3 variations of white.

Features

- 2 in 1 in-Wall Controller: DMX Control or Wireless RGB-W
- 65,000 Color Options, Dimming and Speed Control
- Memory Function
- 50 Foot Wireless Range
- Easily Fits Standard US Switch Boxes
- Touch Sensitive Glass Surface
- Includes 10 Built in Programs, or Create and Play Your Own

Operating Voltage

12 - 24V DC

Color Parameters

- Brightness
- Saturation
- Primary colors
- Fading
- Color changing speed



Touch DMX Controller

Touchscreen digital LED controller



MODEL

TSDMX-E

TSDMX-E - Touchscreen DMX controller

Programmable advanced DMX512 lighting controller featuring a touch-screen interface. Operates as stand alone controller or integrated with most architectural lighting control systems. Can controller endless DMX512 enabled devices.

Mounts to standard single or dual gang wall box with the included power supply inside the junction box. Terminal block design for power and data connections.

Features

- Sleek glass design which sits 0.43" from the wall
- Graphical color display to show selected environment
- Color/dimmer/speed palette
- · Color temperature mixing
- Touch sensitive buttons. No mechanical parts
- Touch sensitive wheel allows for accurate color selection
- Multi-zone microSD memory
- Multi-room control with 500 scenes, 10 zones
- 1024 DMX channels. Control 340 RGB fixtures
- USB & Ethernet connectivity for programming and control

Power Supply

7 VDC (included)

Programmability

PC, Mac, Tablet, Smartphone

Output Signal

DMX512 (1024 channels)

Color Parameters

- Brightness
- Saturation
- Speed of color changing sequence
- Fading / dimming / brightness

DMX Decoder

DMX signal to RGBW decoder (required to operate DMX controller)



ORDERING CODE

MODEL

DDMX-RGBW

DDMX-RGBW - DMX decoder

Translates controller DMX512 programs for RGB and white LED strips.

Unique DMX address for the decoder can be set easily and displayed by the numeric display on the case. Changing and resetting the DMX address requires manual input.

Use power repeater to expand output.

Operating Voltage

12-36 VDC

Power Capacity

up to 96W at 24V

Operating Temperature Range

from -4°F to +122°F in case

Smart Pixel Decoder

SPI signal to DMX signal decoder



SR-DMX-SPI

SR-DMX-SPI - Smart Pixel Decoder

The SR-DMX-SPI is a smart LED pixel decoder that controls RGB/RGBW pixel LED strips with SPI signal. Designed with an OLED backlit panel, the pixel controller allows for easy configuration of most settings. Four push buttons are available for control of the LED functions.

*For pixel only.

Features

- 2 in 1 in-Wall Controller: DMX Control or Wireless RGB-W
- SPI signal output for RGB/RGBW pixel light control
- DMX512 controllable and RF/WIFI remote controllable
- Capable of addressing up to 1020 RGB pixels & 765 RGB pixels
- OLED panel allows for easy configuration

Operating Voltage

12 - 36V DC

Power capacity

up to 96W at 24V

Operating temperature range

from -4°F to +122°F in case