	Features	
	 24VDC Class 2 fixtures made to order up to 144".Fixtures can be linked up to 30' depending on output Suitable for millwork, recessed, architectural reveals, accent light and surface mount applications Approved for closet/storage space installation per NEC 410.16(A) (3) and 410.16(C)(5) Class two listed for damp locations. Dot free even illumination with frosted lens 5 year warranty 	 Proprietary strong bond solder method handles up to 50 lbs of pull force on wire leads and connectors. Warm Dim follows the incandescent dimming curve and is compatible with MLV, ELV, and Incandescent dimmers. RGB options offer balanced output across the color gamut and a true white with RGBWV Smart Pixel offerings allow for infinite color combinations with cascading and chasing effects.
$\begin{array}{c c} & & & & \\ \hline \\ \hline$	Finish Options (see page 2 for additional infor Silver Anodized White Black Matte Black Bronze Warm Nickel	mation) Aged Brass Polished Gold Chrome MADE IN C € 50 min IC RATED R⊘HS COMPLIANT

Technical Information

ТҮРЕ	Warm Dim	Dynamic White	RG	BW	R	GB	Piz	cel
OUTPUT OPTIONS	WD68SO (22K-32K)	DW60X2HO (27K-65K)	RGBW36SO	RGBW36HO	RGB42SO	RGB42HO	RGBWX18SO	RGBX18SO
Lumens Output (all channels full on) (with a Clear Lens)	274 lm/ft	535 lm/ft	167 lm/ft	276 lm/ft	165 lm/ft	243 lm/ft	202 lm/ft	133 lm/ft
Average Power Consumption (for a 4' section)	5.4 W/ft	7.3 W/ft	4 W/ft	7.6 W/ft	4.5 W/ft	8.3 W/ft	5.7 W/ft	4.5 W/ft
Efficacy	51 lm/W	73 lm/W	42 lm/W	36 lm/W	37 lm/W	29 lm/W	35 lm/W	30 lm/W
Max Run Length (in series)	20 ft	26 ft	26 ft	13 ft	28 ft	13 ft	20 ft	30 ft
Max Ambient Temperature*	50°C [122°F]	50°C [122°F]	50°C	122°F]	50°C	[122°F]	50°C [122°F]
Control/Dimming Protocol	MLV, ELV, Inc.	0-10V, DMX		DA	ЛХ		SPI Protocol UCS 2904	SPI Protocol UCS 2903

*Max Ambient Temperature to maintain L70 of 50k+ hours. Exceeding Max Ambient Temperature may result in decreased life/output. Consult Technical Support for specific inquiries.

,	Warm Dim (WD68)					amic W	hite (D	W60X2	2)		RGBW	Domin	ant Wavelength			
		тм	-30				тм	-30		-		тм	-30		Color	RGB/RGBW
ССТ	CRI	Rf	Rg	R9	ССТ	CRI	Rf	Rg	R9	Таре	CRI	Rf	Rg	R9		
1900K	96	92	96	94	1900K	97	94	98	95	RGBW36	95	93	106	84	Red	620nm
2700K	96	93	106	95	2700K	98	96	101	91	RGBWX18	93	91	99	64	Green	525nm
					2900K	98	96	102	94	D	N60X2				Blue	467nm
					3500K	97	94	105	97	ССТ		Itiplier				-
					4400K	97	91	101	97	27K - 65K	1	.00				
					6500K	92	88	97	64	19K - 35K	().78				

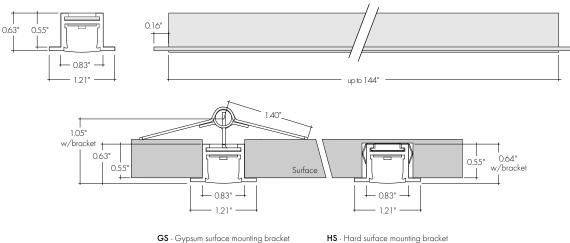
Ordering Code

MODEL	LENGTH ¹	OUTPUT	CCT	LENS ²	MOUNTING	FINISH ³	POSITION TYPE	POWER FEED
-	-		-	-	-	-	-	-
KRXL-Kendo XL Recessed	12"-144" 3" increments	WD68SO - Standard	22K32K-2200K-3200K	C - Clear HF - Half-Frosted F - Frosted	HS-Hard Surface mounting bracket	SA-Silver Anodized BK-Black BZ-Bronze	B -Back	P1 - 72" plenum wires on one end P1X2 72" plenum wires on both ends 2 - 72" rip cord on one end, quick
	12"-144" 2" increments	DW60X2HO-High	19K35K - 1900K - 3500K 27K65K - 2700K - 6500K	r - Frosted	GS-Gypsum surface mounting bracket NB-No Bracket	WH-White MBK-Matte Black WN-Warm Nickel		 2-72 rip cora on one ena, quick connect at other 3-Single Quick Connect 4-Dual Quick Connect
	12"-144" 2" increments	RGBW36SO - Standard RGBW36HO - High RGB42SO - Standard RGB42HO - High	CLR - Color			AB-Aged Brass PG-Pollished Gold ⁴ CH-Chrome ⁴		
	12"-144" 4" increments	RGBWX18SO - Standard RGBX18SO - Standard	PXSPI-Smart Pixel Control					

 Custom lengths and increments are available, please consult Inside Sales with specific request.
 Warm Dim and Dynamic White options can be used to comply with Title 24 JA8 at max brightness depending on Lens selection, see multiplier charts to calculate specific efficacy. 3 - Non SA finishes may have extended lead times. Custom RALs are available, please consult Inside Sales with specific request 4 - Polished Gold finishes have a maximum fixture length of 48", and Chrome finishes have a maximum fixture length of 72".




Product Dimensions



HS - Hard surface mounting bracket

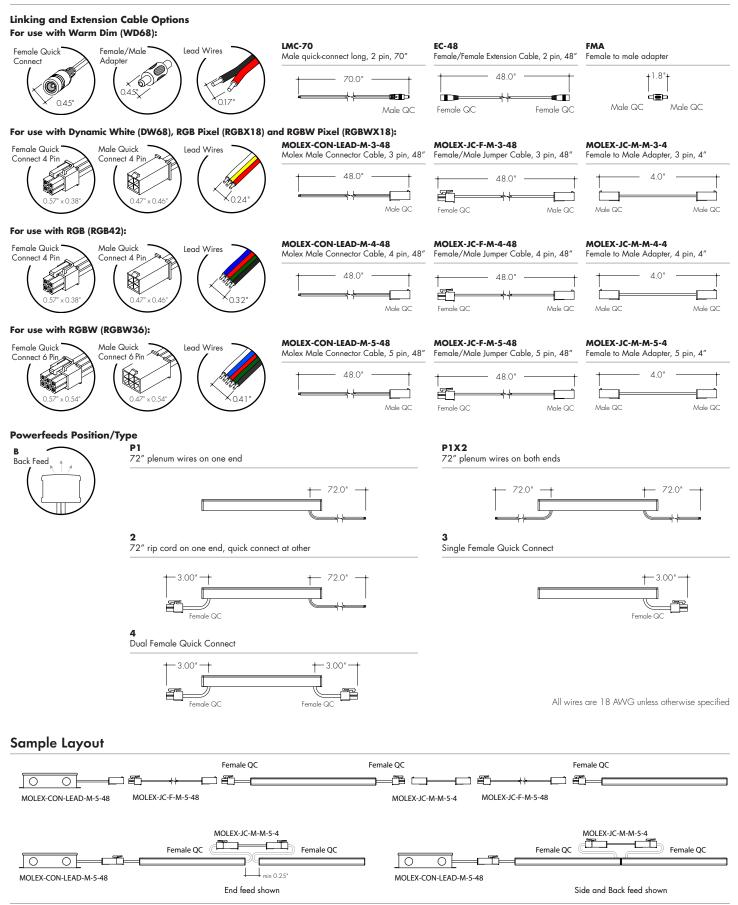
Finish Options

- Finish options are available in a wide variety, allowing for complete customization of style and aesthetic. •
- Non Silver Anodized finishes may have extended lead times. •
- Polished Gold finishes have a maximum fixture length of 48", and Chrome finishes have a maximum fixture length of 72". •
- Custom RALs are available, please consult Inside Sales with specific request.





Powerfeeds and Connectors



Lens Option / Light Transmission

		Lens	
Output Options	Clear Lens	Half-Frosted Lens	Frosted Lens
WD68SO - 27K	CD	CD	ND
WD68SO - 19K	CD	CD	ND
DW60X2HO (All On)	CD	SD	ND
DW60X2HO (1-Channel)	CD	CD	SD
RGBW36SO	CD	CD	ND
RGBW36HO	CD	CD	ND
RGB42SO	CD	CD	ND
RGB42HO	CD	CD	ND
RGBWX18SO	CD	CD	SD
RGBX18SO	CD	CD	SD
Transmission Percentage	100%	84%	62%

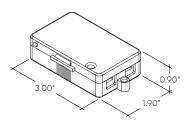


CD - Clear DottingSD - Slight DottingND - No Dotting

Accessory Options

LVSP-4T-BK

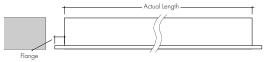
Low Voltage, 4 Terminal Splice Box, Black



Tested at Full Power with PDC Series power supplies.

Standard Nominal Lengths offered provide minimal shadowing. For alternate lengths, please consult Inside Sales with specific request.

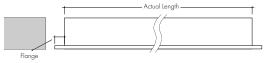
				Wa	ırm Diı	m (WD6 8	3)				
Nominal	Back Feed	Watts	Nominal	Back Feed	Watts	Nominal	Back Feed	Watts	Nominal	Back Feed	Watts
Length (in)	Actual Length	SO	Length (in)	Actual Length	SO	Length (in)	Actual Length	SO	Length (in)	Actual Length	SO
12	10 11/16	4.6	47	-	_	82	-	-	117	116 8/16	47.5
13	-	-	48	47 10/16	21.0	83	82 1/16	34.8	118	-	-
14	13 3/16	5.8	49	-	_	84	-	-	119	119	48.3
15	-	-	50	-	-	85	84 9/16	35.7	120	-	-
16	15 10/16	6.9	51	50 1/16	22.0	86	-	-	121	-	-
17	-	-	52	-	_	87	87	36.7	122	121 7/16	49.1
18	-	-	53	52 9/16	23.0	88	-	_	123	-	-
19	18 2/16	8.0	54	-	_	89	-	-	124	123 15/16	49.9
20	-	-	55	-	-	90	89 7/16	37.6	125	-	-
21	20 9/16	9.1	56	55	24.1	91	_	_	126	-	_
22	_	-	57	-	_	92	91 15/16	38.6	127	126 6/16	50.6
23	-	-	58	57 8/16	25.1	93	_	_	128	-	_
24	23	10.2	59	-	_	94	_	_	129	128 13/16	51.5
25	_	-	60	59 15/16	26.1	95	94 6/16	39.6	130	_	_
26	25 8/16	11.3	61	-	_	96	_	_	131	-	_
27	_	-	62	-	_	97	96 13/16	40.5	132	131 5/16	52.5
28	27 15/16	12.3	63	62 6/16	27.1	98	-	_	133	-	-
29	_	-	64	-	_	99	_	_	134	133 12/16	53.3
30	_	-	65	64 14/16	28.0	100	99 5/16	41.4	135	_	_
31	30 6/16	13.4	66	-	_	101	-	_	136	-	-
32	-	-	67	-	-	102	101 12/16	42.2	137	136 3/16	54.2
33	32 14/16	14.5	68	67 5/16	29.0	103	-	_	138	-	-
34	_	-	69	-	_	104	_	_	139	138 11/16	54.8
35	_	-	70	69 12/16	30.0	105	104 4/16	43.0	140	_	_
36	35 5/16	15.6	71	-	_	106	-	_	141	-	_
37	_	-	72	-	_	107	106 11/16	43.9	142	141 2/16	55.4
38	37 13/16	16.7	73	72 4/16	30.9	108	-	_	143	-	-
39	_	-	74	-	_	109	_	_	144	143 9/16	56.2
40	_	-	75	74 11/16	32.0	110	109 2/16	44.8			
41	40 4/16	17.8	76	-	_	111	_	_			
42	-	-	77	-	_	112	111 10/16	45.8	-		
43	42 11/16	18.9	78	77 2/16	33.1	113	-		-		
44	-	-	79	-		114	-	_			
45	-	-	80	79 10/16	33.9	115	114 1/16	46.6	-		
46	45 3/16	20.0	81	-	-	116	-	-			



Tested at Full Power with PDC Series power supplies.

Standard Nominal Lengths offered provide minimal shadowing. For alternate lengths, please consult Inside Sales with specific request.

				Dynam	nic Wh	ite (DW6	0X2)				
Nominal	Back Feed	Watts	Nominal	Back Feed	Watts	Nominal	Back Feed	Watts	Nominal	Back Feed	Watts
Length (in)	Actual Length	но	Length (in)	Actual Length	но	Length (in)	Actual Length	НО	Length (in)	Actual Length	НО
12	10 11/16	7.7	47	-	-	82	81	43.6	117	116 3/16	58.6
13	12 2/16	7.7	48	47 4/16	25.5	83	82 7/16	44.5	118	117 9/16	59.6
14	13 8/16	8.4	49	48 11/16	26.6	84	83 13/16	44.9	119	119	60.1
15	14 15/16	9.1	50	-	-	85	-	_	120	-	-
16	-	_	51	50 1/16	27.1	86	85 4/16	45.4	121	120 6/16	61.1
17	16 5/16	9.8	52	51 8/16	28.2	87	86 10/16	46.2	122	121 13/16	61.5
18	17 12/16	11.1	53	52 14/16	28.7	88	-	_	123	_	_
19	_	_	54	_		89	88 1/16	46.6	124	123 3/16	61.8
20	19 2/16	11.8	55	54 5/16	29.2	90	89 7/16	47.3	125	124 10/16	62.4
21	20 9/16	13.1	56	55 11/16	30.3	91	90 14/16	47.7	126	_	_
22	21 15/16	13.8	57	_		92	_	_	127	126	62.8
23	_	_	58	57 2/16	30.8	93	92 4/16	48.1	128	127 7/16	63.4
24	23 6/16	14.5	59	58 8/16	31.8	94	93 11/16	48.9	129	128 13/16	63.8
25	24 12/16	15.8	60	59 15/16	32.4	95	-	-	130	_	-
26	_	-	61	_	_	96	95 1/16	49.2	131	130 4/16	64.1
27	26 3/16	16.2	62	61 5/16	32.9	97	96 8/16	50.0	132	131 10/16	64.8
28	27 9/16	16.9	63	62 12/16	34.0	98	97 14/16	50.4	133	_	-
29	29	17.2	64	_		99	_	_	134	133 1/16	65.1
30	_	_	65	64 2/16	34.6	100	99 5/16	50.9	135	134 7/16	65.5
31	30 6/16	17.9	66	65 9/16	35.8	101	100 11/16	51.7	136	135 14/16	65.7
32	31 13/16	18.3	67	66 15/16	36.4	102	_	_	137	_	_
33	_	_	68	_	_	103	102 2/16	52.2	138	137 4/16	65.8
34	33 3/16	18.6	69	68 6/16	37.0	104	103 8/16	53.0	139	138 11/16	66.2
35	34 10/16	19.3	70	69 12/16	38.1	105	104 15/16	53.5	140	_	_
36	_	-	71	_	_	106	_	_	141	140 1/16	66.4
37	36	19.7	72	71 3/16	38.7	107	106 5/16	53.9	142	141 8/16	66.8
38	37 7/16	20.6	73	72 9/16	39.9	108	107 12/16	54.7	143	142 14/16	66.9
39	38 13/16	21.1	74	74	40.3	109	_	_	144	-	-
40	_	_	75	_	_	110	109 2/16	55.2			
41	40 4/16	21.7	76	75 6/16	41.3	111	110 9/16	56.2			
42	41 10/16	22.8	77	76 13/16	41.7	112	111 15/16	56.7			
43	_	-	78	-	-	113	-	-			
44	43 1/16	23.3	79	78 3/16	42.2	114	113 6/16	57.2			
45	44 7/16	24.4	80	79 10/16	43.1	115	114 12/16	58.1			
46	45 14/16	25.0	81	-	-	116	-	-			

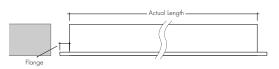


Tested at Full Power with PDC Series power supplies.

Standard Nominal Lengths offered provide minimal shadowing. For alternate lengths, please consult Inside Sales with specific request.

RGB/RGBW (RGB42/RGBW36)

			Wa	atts					W	atts					W	atts					W	atts	
Nominal Length (in)	Back Feed Actual Length	RGB	W36	RG	B42	Nominal Length (in)	Back Feed Actual Length	RGB	W36	RG	B42	Nominal Length (in)	Back Feed Actual Length	RGB	W36	RG	B42	Nominal Length (in)	Back Feed Actual Length	RGB	W36	RG	B42
	-	SO	HO	SO	НО		_	SO	НО	SO	НО		-	SO	HO	SO	но		_	SO	НО	SO	HO
12	10 11/16	4.0	7.3	4.4	8.6	47	46 2/16	14.4	27.5	16.8	31.3	82	81 9/16	26.1	49.6	29.4	53.8	117	_	-	-	_	-
13	12 11/16	4.0	7.3	4.4	8.6	48	-		-	_		83	-	-	-	-	-	118	117	37.1	66.2	41.3	73.1
14		-	-	-	-	49	48 2/16	15.1	28.8	17.5	32.7	84	83 9/16	26.8	50.8	30.0	55.0	119	119	37.8	67.5	41.9	74.0
15	14 10/16	4.5	8.5	5.2	10.0	50	-	-	-	-	-	85		-	-	-	-	120	-	-	-	-	-
16	-		-	_	-	51	50 1/16	15.8	30.0	18.3	34.0	86	85 8/16	27.4	51.9	30.7	56.2	121	120 15/16	38.6	68.7	42.6	74.9
17	16 10/16	5.1	9.7	5.9	11.3	52	-		-	-		87	-	-	-	-	-	122	_	-	-		_
18	-		-	-	-	53	52 1/16	16.4	31.2	18.9	35.1	88	87 8/16	28.0	52.9	31.4	57.3	123	122 15/16	39.2	69.7	43.2	75.3
19	18 9/16	5.6	10.9	6.7	12.6	54	-	_	-	_	_	89	_	-	-	-	-	124	_	-	_	_	-
20	-		-	_	-	55	54	17.0	32.4	19.6	36.3	90	89 7/16	28.6	53.8	32.2	58.4	125	124 14/16	39.7	70.7	43.8	75.7
21	20 9/16	6.2	12.1	7.4	13.9	56	56	17.6	33.5	20.3	37.5	91	-	-	-	-	-	126	_	-	-		-
22	-		-	-	-	57	-		-	-		92	91 7/16	29.2	54.8	32.9	59.5	127	126 14/16	40.3	71.7	44.4	76.1
23	22 8/16	6.7	13.3	8.2	15.2	58	57 15/16	18.2	34.7	21.0	38.7	93	-	-	-	-	-	128	_	-	-		-
24	-		-	-	-	59	-		-	-		94	93 6/16	29.9	55.8	33.6	60.5	129	128 13/16	40.8	72.8	45.0	76.6
25	24 8/16	7.3	14.5	8.9	16.6	60	59 15/16	18.9	35.9	21.7	39.8	95		-	-	-	-	130	-	-	-	-	_
26	-	-	-	_	-	61	-	_	-	-	_	96	95 6/16	30.2	56.3	34.0	61.1	131	130 13/16	41.4	73.8	45.6	77.0
27	26 7/16	8.0	15.7	9.6	18.0	62	61 14/16	19.5	37.1	22.4	41.1	97		-	-	-	-	132	-	-	-	-	_
28	-	-	-	-	-	63	-	-	-	-	-	98	97 5/16	30.8	57.2	34.7	62.2	133	132 12/16	41.9	74.8	46.3	77.4
29	28 7/16	8.6	17.0	10.4	19.4	64	63 14/16	20.2	38.4	23.2	42.4	99		-	-	-	-	134	-	-	-	_	-
30	-	-	-	-	-	65	-	-	-	-	-	100	99 5/16	31.3	57.9	35.4	63.4	135	134 12/16	42.5	75.5	46.8	78.1
31	30 6/16	9.3	18.2	11.1	20.7	66	65 13/16	20.8	39.7	24.0	43.7	101	-	-	-	-	-	136	-	-	-	-	_
32	-	-	-	-	-	67	-	-	-	-	-	102	101 4/16	31.9	58.6	36.0	64.7	137	136 11/16	43.1	76.3	47.3	78.8
33	32 6/16	9.7	18.8	11.5	21.4	68	67 13/16	21.5	41.0	24.7	45.1	103	-	-	-	-	-	138	-	-	-	-	-
34			-	_	-	69	-	_	-	_	-	104	103 4/16	32.4	59.3	36.7	65.9	139	138 11/16	43.7	77.0	47.8	79.6
35	34 5/16	10.3	20.0	12.2	22.8	70	69 12/16	22.1	42.3	25.5	46.4	105		-	-	_	-	140	-	-	-	-	-
36	-	-	-	-	-	71	-	-	-	-	-	106	105 3/16	32.9	60.0	37.3	67.2	141	140 10/16	44.3	77.7	48.3	80.3
37	36 5/16	11.0	21.3	13.0	24.2	72	71 12/16	22.8	43.5	26.3	47.8	107		-	-		-	142	_	-	-		_
38		-	-	-	-	73	-	-	-	-	-	108	107 3/16	33.5	60.7	38.0	68.4	143	142 10/16	44.9	78.5	48.8	81.0
39	38 4/16	11.7	22.5	13.7	25.6	74	73 11/16	23.5	44.8	26.9	49.0	109		-	-	-	-	144	_	_	_	_	-
40	-		-	_	-	75	_	_	-	_	_	110	109 2/16	34.0	61.4	38.6	69.7				I		
41	40 4/16	12.4	23.8	14.5	27.0	76	75 11/16	24.1	46.0	27.6	50.2	111	_	-	-	_	-						
42			-	_	-	77	-	_	-	_	_	112	111 2/16	34.8	62.6	39.3	70.5						
43	42 3/16	13.1	25.0	15.2	28.5	78	77 10/16	24.8	47.2	28.2	51.4	113	-	-	-	-	-						
44	-		-	_	-	79	-		-	_		114	113 1/16	35.6	63.8	39.9	71.4						
45	44 3/16	13.8	26.3	16.0	29.9	80	79 10/16	25.4	48.4	28.8	52.6	115		-	-	_	-						
46	_	_	-	_	-	81	_	_	-	_	_	116	115 1/16	36.3	65.0	40.6	72.3						

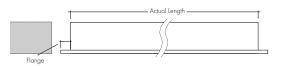


Tested at Full Power with PDC Series power supplies.

Standard Nominal Lengths offered provide minimal shadowing. For alternate lengths, please consult Inside Sales with specific request.

						PIXE	L (RGBX1	8/RGB	WX18)						
NI 1		w	/atts	I		w	atts	<u>кі і і</u>		W	/atts			W	/atts
Nominal Length	Actual	RGBX18	RGBWX18	Length	Back Feed Actual	RGBX18	RGBWX18	Length	Back Feed Actual	RGBX18	RGBWX18		Actual	RGBX18	RGBWX18
(in)	Length	SO	SO	(in)	Length	SO	SO	(in)	Length	SO	SO	(in)	Length	SO	SO
12	8 12/16	4.6	5.7	47	-	_	-	82	-	-	-	117	-	-	-
13	12 11/16	4.6	5.7	48	-	_	-	83	-	-	-	118	-	-	-
14	-	-	-	49	48 2/16	17.4	21.9	84	83 9/16	29.8	37.1	119	119	40.9	51.2
15	-	-	-	50	-	-	-	85	-	-	-	120	-	-	-
16	-	-	-	51	-	-	-	86	-	-		121		-	-
17	16 10/16	6.1	7.5	52	-	-	-	87	-	-		122	-	-	-
18	_		-	53	52 1/16	18.9	23.7	88	87 8/16	31.1	38.7	123	122 15/16	42.1	52.8
19	-		-	54	-	-	_	89	-	_	-	124	-	-	_
20	-	-	-	55	-	-	-	90	-	-	-	125		-	_
21	20 9/16	7.6	9.4	56	56	20.3	25.4	91		_		126		_	_
22	_		-	57	_	_	_	92	91 7/16	32.4	40.3	127	126 14/16	43.3	54.3
23	_	_	_	58	_	_	_	93	_	_	_	128	-	-	_
24	_	_	_	59	_	_	_	94	-	_	_	129		_	_
25	24 8/16	9.1	11.3	60	59 15/16	21.7	27.1	95		_	_	130		_	_
26	_	_		61	_	_	_	96	95 6/16	33.4	41.6	131	130 13/16	44.5	55.9
27	_		_	62	_	_	_	97		_		132		_	_
28	_	_	_	63	_	_	_	98		_		133		_	_
29	28 7/16	10.6	13.2	64	63 14/16	23.0	28.8	99		_		134		_	_
30	_	_	_	65	_	_	_	100	99 5/16	34.6	43.2	135	134 12/16	45.7	57.4
31	_	_		66	_	_	_	101		_	_	136			_
32	_	_		67	_	_	_	102		_	_	137		_	_
33	32 6/16	11.7	14.6	68	67 13/16	24.4	30.5	103		_		138		_	_
34	_	_	_	69	_	_	_	104	103 4/16	35.9	44.8	139	138 11/16	46.9	58.9
35	_	_		70	_	_	_	105		_	_	140		_	
36	_		_	71	_	_	_	106			_	141			
37	36 5/16	13.1	16.5	72	71 12/16	25.8	32.3	107		_		142			
38	_	_	_	73	_	_	_	108	107 3/16	37.2	46.4	143	142 10/16	48.0	60.4
39			_	74	_	_		109	_	_	-	144			
40	_	_	_	75	_	_	_	110			_		_	_	
41	40 4/16	14.6	18.3	76	75 11/16	27.1	33.9	111			_				
41				77				112	-	- 38.4	48.0				
42	-	-	-	78	-	-	-	112	111 2/16	- 30.4					
	-	-			-	_			-		-				
44	-	-	-	79	-	-	-	114	-	-	-	-			
45	44 3/16	16.0	20.1	80	79 10/16	28.4	35.5	115	-	-	-				
46	-	-	-	81	-	-	-	116	115 1/16	39.7	49.6				

PIXEL (RGBX18/RGBWX18)





Voltage Drop Calculator

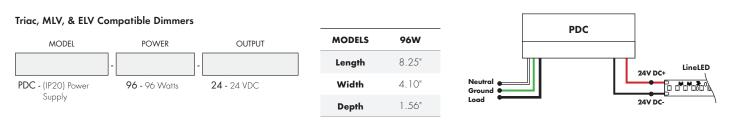
The below chart assumes nominal voltage of 24 Volts and a Voltage Drop Allowance of 3% through the wire

Wattage	Maximum Wire Length From Power Supply to Start of Run [ft]													
[W]	12 AWG	14 AWG	16 AWG	18 AWG	20 AWG	22 AWG	24 AWG							
5	1088.2	684.4	430.3	270.6	170.2	107.1	67.3							
10	544.1	342.2	215.1	135.3	85.1	53.5	33.7							
15	362.7	228.1	143.4	90.2	56.7	35.7	22.4							
20	272.0	171.1	107.6	67.7	42.6	26.8	16.8							
25	217.6	136.9	86.1	54.1	34.0	21.4	13.5							
30	181.4	114.1	71.7	45.1	28.4	17.8	11.2							
35	155.5	97.8	61.5	38.7	24.3	15.3	9.6							
40	136.0	85.5	53.8	33.8	21.3	13.4	8.4							
45	120.9	76.0	47.8	30.1	18.9	11.9	7.5							
50	108.8	68.4	43.0	27.1	17.0	10.7	6.7							
55	98.9	62.2	39.1	24.6	15.5	9.7	6.1							
60	90.7	57.0	35.9	22.6	14.2	8.9	5.6							
65	83.7	52.6	33.1	20.8	13.1	8.2	5.2							
70	77.7	48.9	30.7	19.3	12.2	7.6	4.8							
75	72.5	45.6	28.7	18.0	11.3	7.1	4.5							
80	68.0	42.8	26.9	16.9	10.6	6.7	4.2							
85	64.0	40.3	25.3	15.9	10.0	6.3	4.0							
90	60.5	38.0	23.9	15.0	9.5	5.9	3.7							
96	56.7	35.6	22.4	14.1	8.9	5.6	3.5							

Power Supplies

See fixture and power supply instructions & spec sheet for wiring information. Dimming possible in select models - view Luminii website for list of compatible dimmers.

For use with Warm Dim, WD68



For use with Dynamic White, DW68

0-10V Warm Dimming 0% Power Supply 120VAC - 277VAC

(for warm dimming of Dynamic White option)

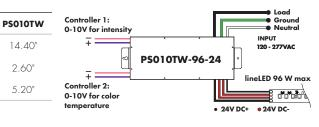


Requires a O-10V controller to work properly

0-10V Tunable White 0% Dimming Power Supply 120VAC - 277VAC (for tunable white control of Dynamic White option)

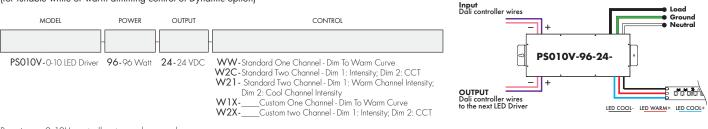
		no opnonj				OPELS	1 3010110
MODEL	-	POWER		OUTPUT	A	Length	14.40"
	_		-		в	Width	2.60"
PS010TW - 0-10 Tunable White LED Driver		96 - 96 Watt		24 - 24 VDC	с	Depth	5.20"





Requires two 0-10V controllers to work properly

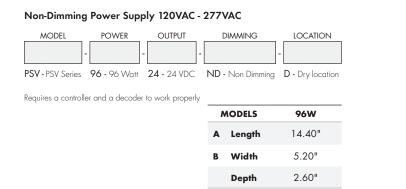
Customizable Dim to Warm or Variable White via 0 - 10V (for tunable white or warm dimming control of Dynamic option)

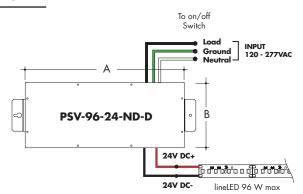


MODELS

Requires a O-10V controller to work properly

For use with RGB/RGBW/Pixel, RGB42/RGBW36/RGBX18/RGBWX18





3X96

15.75"

6.62"

4.95"

Power Supplies

See fixture and power supply instructions & spec sheet for wiring information. Dimming possible in select models - view Luminii website for list of compatible dimmers.

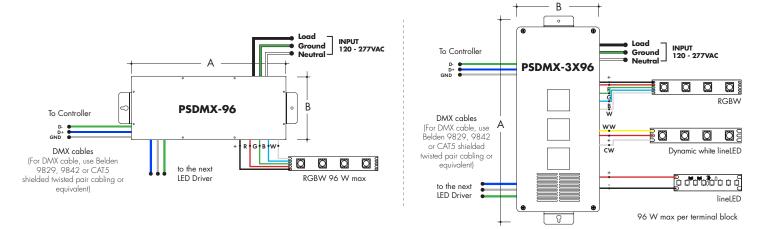
For use with RGB/RGBW, RGB42/RGBW36 or with Dynamic White, DW68

DMX 0% Dimming Power Supplies 120VAC - 277VAC



Features eldoLED's LINEARdrive configurable dimmable drivers.

DDMX-RGBW DMX Decoder not required when purchasing this power supply.

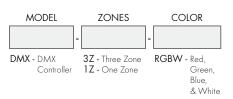


DMX-1Z-RGBW, DMX-3Z-RGBW

RGBW LED 1 or 3 Zone Controller



ORDERING CODE



DMX /Wireless RGB-W wall-mount controller controls DMX lighting fixtures, wireless control of RGB-W lighting fixture or use both simultaneously. Fits in any standard US switch box. Includes all the outputs in the back of the controller.

Control brightness levels with a single touch, personalize and memorize 3 different scenes, and even create 3 variations of white.

Features

- 2 in 1 in-Wall Controller: DMX Control or Wireless RGB-W
- 65,000 Color Options, Dimming and Speed Control
- Memory Function
- 50 Foot Wireless Range
- Easily Fits Standard US Switch Boxes
- Touch Sensitive Glass Surface
 - Includes 10 Built in Programs, or Create and Play Your Own

Operating Voltage

12 - 24V DC

MODELS

Length

Width

Depth

Α

в

96W

14.40"

5.20"

2.60"

Color Parameters

- Brightness
- Saturation
- Primary colors
- Fading
- Color changing speed



Touch DMX Controller

Touchscreen digital LED controller



MODEL

TSDMX-E

TSDMX-E - Touchscreen DMX controller

DMX Decoder

DMX signal to RGBW decoder (required to operate DMX controller)



ORDERING CODE

MODEL

DDMX-RGBW

DDMX-RGBW - DMX decoder

Smart Pixel Decoder

SPI signal to DMX signal decoder



Model SR-DMX-SPI SR-DMX-SPI - Smart Pixel Decoder

Programmable advanced DMX512 lighting controller featuring a touch-screen interface. Operates as stand alone controller or integrated with most architectural lighting control systems. Can controller endless DMX512 enabled devices.

Mounts to standard single or dual gang wall box with the included power supply inside the junction box. Terminal block design for power and data connections.

Features

- Sleek glass design which sits 0.43" from the wall
- Graphical color display to show selected environment
- Color/dimmer/speed palette
- Color temperature mixing
- Touch sensitive buttons. No mechanical parts
- Touch sensitive wheel allows for accurate color selection
- Multi-zone microSD memory
- Multi-room control with 500 scenes, 10 zones
- 1024 DMX channels. Control 340 RGB fixtures
- USB & Ethernet connectivity for programming and control

Power Supply

7 VDC (included)

Programmability

PC, Mac, Tablet, Smartphone

Output Signal

DMX512 (1024 channels)

Color Parameters

- Brightness
- Saturation
- Speed of color changing sequence
- Fading / dimming / brightness

Translates controller DMX512 programs for RGB and white LED strips.

Unique DMX address for the decoder can be set easily and displayed by the numeric display on the case. Changing and resetting the DMX address requires manual input.

Use power repeater to expand output.

Operating Voltage 12-36 VDC

Power Capacity up to 96W at 24V

Operating Temperature Range

from -4°F to +122°F in case

The SR-DMX-SPI is a smart LED pixel decoder that controls RGB/RGBW pixel LED strips with SPI signal. Designed with an OLED backlit panel, the pixel controller allows for easy configuration of most settings. Four push buttons are available for control of the LED functions.

* For pixel only.

Features

- 2 in 1 in-Wall Controller: DMX Control or Wireless RGB-W
- SPI signal output for RGB/RGBW pixel light control
- DMX512 controllable and RF/WIFI remote controllable
 - Capable of addressing up to 1020 RGB pixels & 765 RGB pixels
- OLED panel allows for easy configuration

Operating Voltage 12 - 36V DC

Power capacity

up to 96W at 24V

Operating temperature range from -4°F to +122°F in case